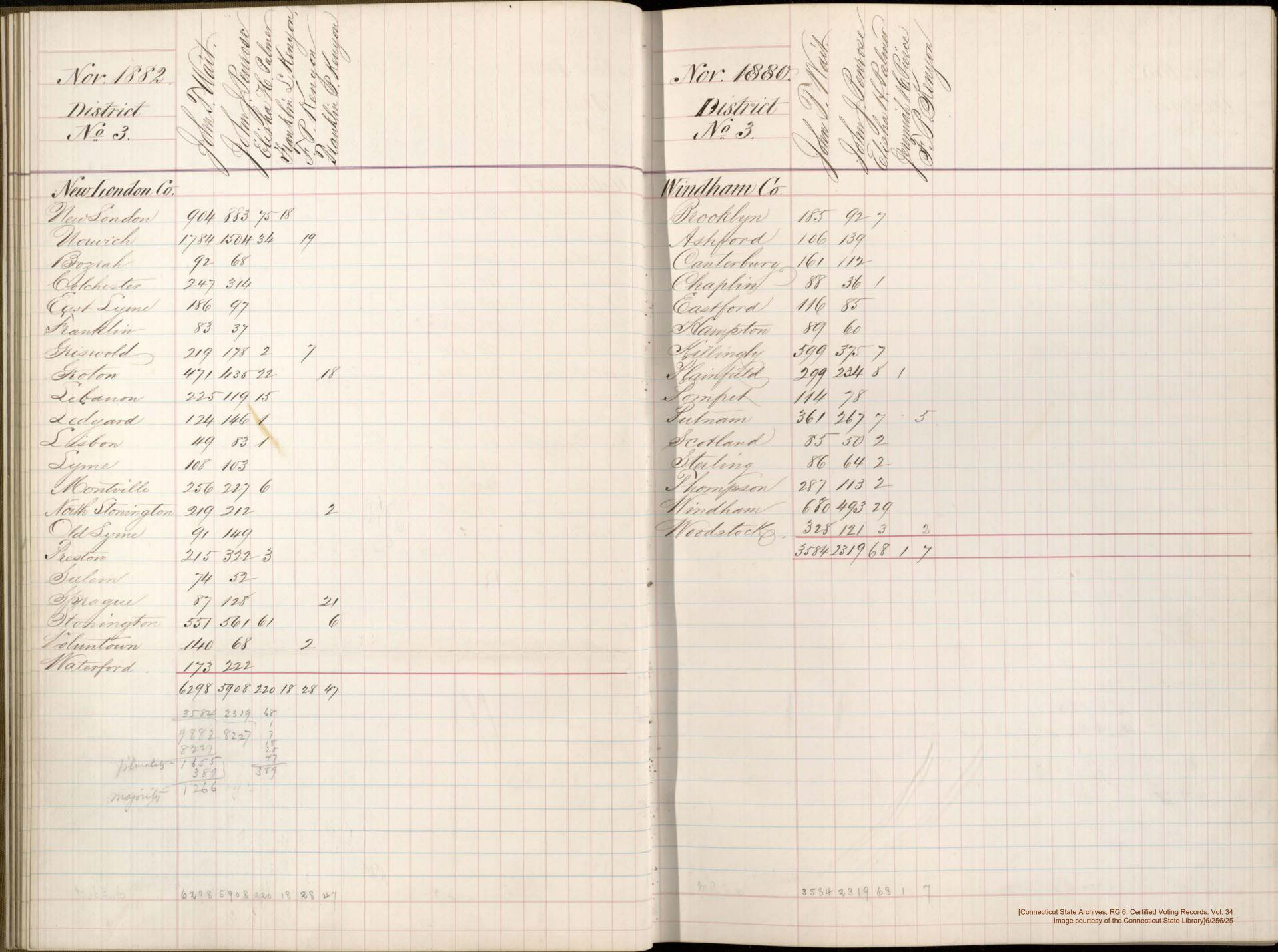
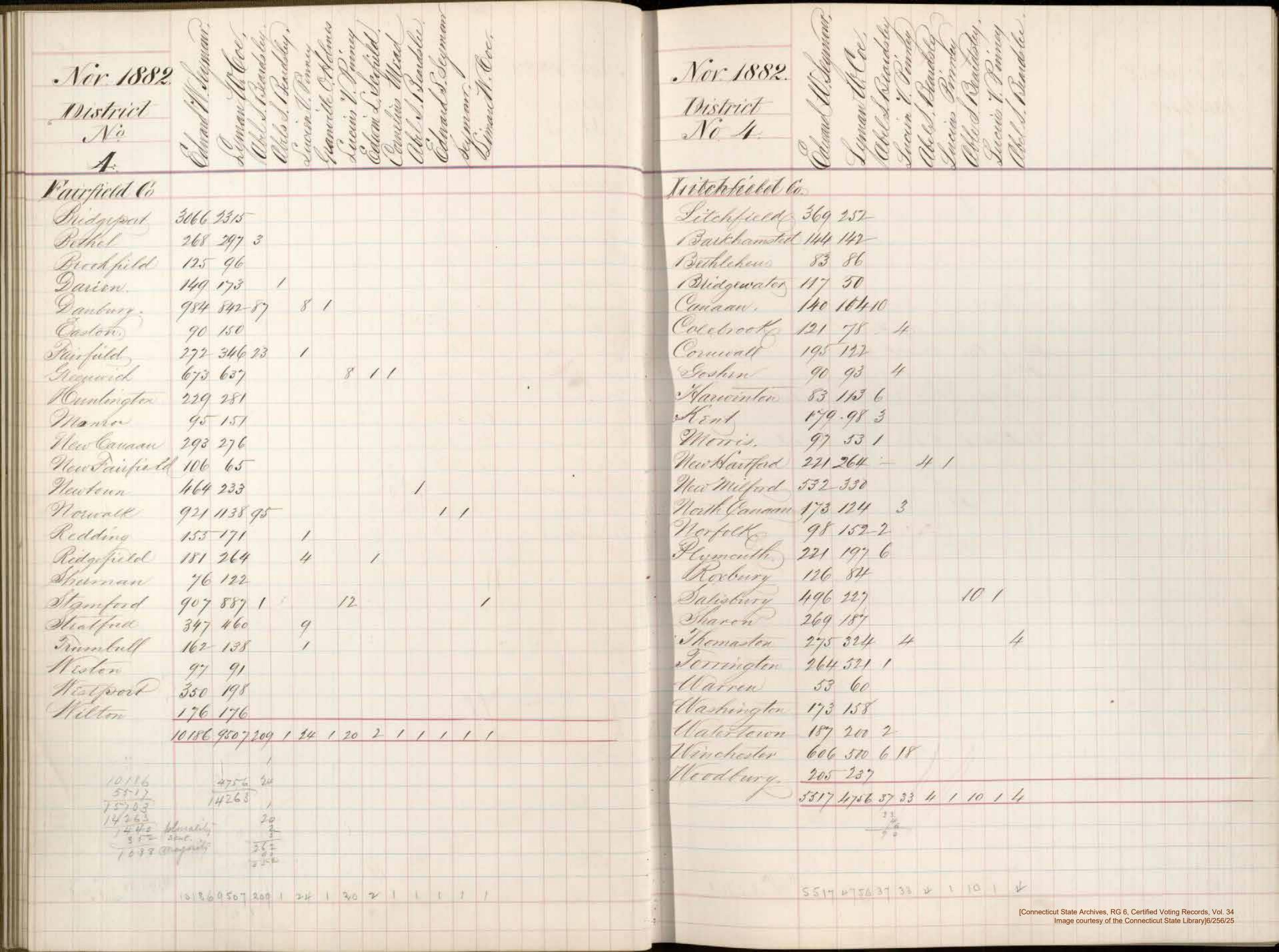
| Soties of 1 2 3 4 5 1 7 8 9 10 | | ves, RG 6, Certified Voting Records, Vol. 32. courtesy of the Connecticut State Library] |
|--|--|--|
| the Electors for | 2 2 2 2 2 2 2 2 2 2 2 2 2 2 2 2 2 2 2 | |
| Representatives in the | TETE OF THE THE WAY THE STATE OF THE STATE O | The state of the s |
| United States | Seth O Staple on Staple Shanles Denis Son Staple on Staple on Staple on Staple on Stand Made on Stand of Staple of Son of Monday Stand of | |
| as returned to the Secretary | Sennal Sommer Stander | |
| Office April 1821 - 5 20 5 05 8 6 5: 05 95 | 2 6 2 2 2 2 2 2 2 2 2 2 2 2 2 2 2 2 2 2 | |
| | | |
| County of Hartford_ | 33.53.53 | |
| Hartford | | |
| Hartford 160 166 162 166 162 160 154 2 4 8 | 5 2 1 1 1 1 1 1 1 | |
| Berlin bo ho ho ho ho ho 39 13 1 | 1 1 24 | |
| Bristol 51 51 51 51 48 43 7 | 1 53 53 53 53 | |
| Burlington 44 45 43 45 44 42 40 3 | | |
| Canton 20 20 20 20 20 20 14 3 10 | 15 1 14 1 12 15 14 | |
| Cast Hartford . 15 15 15 15 15 57 7 | 4 3 | |
| East Windsor . 88 88 88 88 87 88 87 23 | | |
| Enfield. 9 9 6 8 1 7 9 12 3 | | |
| Farmington . 12 12 13 13 13 8 10 12 6 | 14 13 14 2 1 8 | |
| Glastenbury . 97. 99 99 99 99 99 95 5. 3 | 5 5 5 12 100.54.25 | |
| Granby 32 38 37 38 36 35 30 7. 10 | 4 2 3 3 4 5 1 | |
| Hartland 11 11 11 11 11 11 6. 3 | 1 2 2 2 2 2 2 2 2 2 2 2 2 2 2 2 2 2 2 2 | |
| Marloorough 14 14 14 58 14 14 14. 44 | 44 44 44 | |
| Simsbury 24 60 61 12 62 62 55 1 40 | 20 10 10 10 10 10 10 10 10 10 10 10 10 10 | |
| Southington . 35 34 35 32 32 29 18 16 | 1 - 12 pt 23 22 23 23 23 24 2 2 2 2 2 2 2 2 2 2 2 | |
| Suffield 85 81 81 82 82 82 73. 3 | 1 2 2 2 2 2 2 2 2 2 2 2 2 2 2 2 2 2 2 2 | |
| Wethersfield 55 55 55 55 55 45 | 16 16 16 20 20 20 16 20 16 20 | |
| Windsor 54 54 56 56 55 54 28 5 15 2 | 10 20 10 20 20 10 10 10 10 10 10 10 10 10 10 10 10 10 | |
| 916 962 957 1009 889 939 818 119 73 93 | 95 33 131 120 12 1 2 6 19 33 1 3 1 2 .1. 53 114 | |
| 916 9 2 057 1000 889 039 818 118 -73 03 | 05 33 131 120 12 1 2 6 19 33 1 3 1 2 1 53 114 | |
| 1 | | |
| | | |
| | | |
| | | |
| | | |
| | 2. | |
| | tek | |





Acounter 27 to 182. Ac the undersigned having canvafeed the Returns of the Bresiding Officers of the Electors meetings in lowns compilizing the Several Congressional Districts of this Hete hereby declare the following named persons elected Members of the Mon M. M. Eaton, District Do 2. Hon Charles L. Mitchell District M. 3. Hon John I. Wait . District No. 4. Edward W. Seymour Thulock J. Batcheller Comphoden [Connecticut State Archives, RG 6, Certified Voting Records, Vol. 34 Image courtesy of the Connecticut State Library]6/256/25

| Nov 1884 District Stor 1 Martford Oc Nov. 1 Martford Oc Nov. 1 Solland 134 122 1 7 1 Anni 123 106 11 1 Solland 249 292 15 1 Solum 249 292 15 1 Solum 51 75 3 Solumbia 55 96 1 Since o 651 683 326 Sulington 165 147 3 | |
|--|--|
| District Stor 1 North 100 Nartford 00 Nartford 100 Nartford 100 North 120 106 11 Serlin 249 292 15 1 Serlin 249 292 15 1 Serlin 146 195 7 Series 655 85 1 Overnly 219 198 4 16 Burlington 101 1114 1 | |
| Martford Oc Soland Ov. Martford Oc Soland Ov. Mantford 100 55 Mantford 105 55 Mantford 105 55 Mantford 105 105 11 Mandorer 65 58 Serlin 249 292 15 1 Golton 51 45 5 Golompied 146 198 4 Generally 219 198 4-16 Ellington 165 147 3 | |
| Martford Oc | |
| Nartford 4571 5304 108 55 Avon 123 106 11 1 Serlin 249 292 15 1 Sloomfield 146 198 7 Shistor 651 683 326 Burlington 101 144 1 | |
| Nantford 4571 5304 108 55 Avon 123 106 11 1 Berlin 249 292 15 1 Bristol 651 683 326 Bulington 101 144 1 | |
| Nantford 4571 5304 108 55 Avon 123 106 11 1 Berlin 249 292 15 1 Bristol 651 683 326 Bulington 101 144 1 | |
| Avon 123 106 11 1 Serlin 249 292 15 1 Solton 51 45 3 Solton 51 45 3 Solton 51 45 3 Solton 55 96 1 Soventy 219 198 4 16 Surlington 101 144 1 | |
| Serlin 249 292 15 1 Bloomfield 146 198 7 Bristol 651 683 3 26 Burlington 101 144 1 | |
| Sloomfield 146 198 7 Shistol 651 683 326 Surlington 101 144 1 Sloventry 219 198 416 Ellington 165 147 3 | |
| Bulington 101 144 1 | |
| | |
| A Company of the comp | |
| Cantin 307 247 3 2 | |
| East Spanby 81 109 Mansfield 173 168 210 | |
| East Hartford 448 439 11 | |
| Cast Window 300 284 8 | |
| Enfield 720 503 138 | |
| Farmington 346 324 5 | |
| Glastonburg 402417 12 | |
| Granby 198 153 3 1 | |
| Cautans 105 85 11 | |
| Manchester 680 453 931 | |
| Marlborough 35 40 2 | |
| New Britain 1500 1586 2245 | |
| Mewington 107 81 | |
| Park Africa 118 13 | |
| Rocky Holle 110 118 13 | |
| Southington 130 658 24 8 | |
| South Winder 194213 8 | |
| Suffued 408333 4 | |
| | |
| Metherspiece 252140 1 4 | |
| Window 317322 213 1 | |
| Minder 317322 213 1 - Mander Locke 160 295 1 2 - | |
| 1384514074225803 | |
| 11.519 (28 51237 540 | |
| | |
| | |

| | Fig. E. | [Connecticut State Archives, RG 6, Certified Voting Records, Vol 34.] Image courtesy of the Connecticut State Library] |
|---|----------------------------|--|
| Nov 1884 1 36 1 1 1 1 1 | Now 1884 I Dill | |
| | District | |
| Dustrict 3 333333 | 1104 65 61 60 61 | |
| 1102 3 3 3 3 3 3 3 3 3 3 3 3 3 3 3 3 3 3 3 | No2 3 33 | |
| New Hoaven & K & Bill & B | Middleser 3 88 | |
| Dounty. | County. | |
| New Hayen 8873 6357 149 73 1 2 | Middletour 1246 1089 72-74 | |
| Heaven Falls 18 62-30 | Naddam 283 251 4 4 | |
| Bethany 108 39 9 1 | Shytham 206 190 7 43 | |
| Quanford 409 333 14-3 | Chester 88 198 2 6 | |
| Cheshin 326 214 25 | Olinton 144 205 2 4 | |
| Derby 13861480 13 15 | Gromerzell 151 213 3 | |
| Last Haven 115 143 2 1 | 10 yrham 100 112 2 | |
| Turlford 271 341 133 | Shat Haddam 1249 357 2574 | |
| | Desert 241298 10 | |
| Madison/ 142-225 6 | A Cillingworth 108 69 | |
| Morridan/ 1968 1972-143-50 1 | middle field 63 115 1 22 | |
| Mondalebury 41 79 17 | Old Saybon 112 105 2 | |
| Moilford 459 380 216 | Wortland 27537217 | |
| Mangatuck 424367 160 4 | Saybrook) 16 229 3 7 | |
| Arth Chanford 98 122 1 | West brown 86 124 1 13 | |
| North Haven 131 192 29 | 34383977118212 | |
| Change 322-381 6 4 | | |
| Gford 124 111 1 Georgeet 46 65 5 | | |
| | | |
| Southbury 142 160 4 | | |
| | | |
| Malling for 615 449 413 Materbury 2546 3286 52-16 | | |
| Notarto 53 70 | | |
| Merdbudge 63 115 | | |
| 19757 16396 600340 1 2-1 | | |
| 25 1 25 2 5 5 7 1 2 5 2 5 5 5 5 5 5 5 5 5 5 5 5 5 5 5 5 | | |
| | | |
| | | |
| | | |
| | | |
| | | |
| | | |

[Connecticut State Archives, RG 6, Certified Voting Records, Vol 34.] Image courtesy of the Connecticut State Library] Nov. 1884 District District Aro. 3 New London Sounty Oventy/ Thew Loondon 949 1101 39 102-1 201 127 1 8 Mouvich 2214 141442 83 112 169 1 4 anterbury 145 132 2 Colchester 311 243 81 40 3 Bast Lyme 185 146 Castford 100 88 8 Franklin 82 54 Nampton 102 62 1 Drisword 278 160 30 5 Killingly 698 383 16 14 Groton Claimfield 427252 553 564 25 48 Solbanon 264 116 1 12 175 76 26 Loedyard 150 116 2 Sylnam 487 296 715 Lisbon Scytland 83 52 4 3 60 78 1 Sterling 100 98 3 8 Lagre 125 104 10 Montville 269 242 8 4 Shompson 343 144 1 14 north Stonington 264 166 6 Windham 788 602 1 34 Woodstock 359 165 15 Ola Lyone 119 146 Preston 281 315 3 4 4131268639143 Salem 66 54 Sprague 135 98 37 Storington 403 680 650 Voluntoun 139 56 17 1 Haterford. 204 286 17 7469 6572216378 11700 9258255521

| Left of supplied in the suppli | [Connecticut State Archives, RG 6, Certified Voting Records, Vol 34.] Image courtesy of the Connecticut State Library] |
|--|--|
| Nov 1884 9 11 11 11 11 11 11 11 11 11 11 11 11 1 | Nov. 1884. |
| Mistrice & & & & & & & & & & & & & & & & & & & | District 3 3 8 8 8 8 |
| Mo H. | North & Barrier |
| Fairfield & State of the State | Titellies & State For |
| County | Lounty. |
| Bridge port 3745 3306 56 52 1 1 | Litehfuer 409306 9 |
| Farificial 401 403 20 | Parkhamster 138 160 11 2 |
| Pethel 302 381 7 6 | Gethlehem 70 102 |
| Prookfield 140 119 | Triagewater 122 41 2 |
| Danburg 1456 1348 56 82 | Ranaan 155 118 11 |
| Darien 200218 1 | Polebrook) 113 106 6 |
| Easton 120 134 3 | Cornwall 221 125 12 |
| Greenwich 808 804 12 3 | Hoshen 111 92 18 |
| Huntington 301 364 1 13 | Hawinton 47 138 15 |
| Mondo 116 150 10 | Kent 195 147 6 |
| New Canaan 262310 214 | Mous . 86 64 H |
| New Fairfield 106 79 2 | new Haufon 237 329 16 |
| | Men Milfon 581 392 10 |
| Norwalk 1319 1603 29 144 1 | North Canaan 214 126 28 |
| Ceading 139 184 2 | norfolk 113 184 13 |
| 199310 1 1 | Bymouth 235 230 11 7 |
| Speiman 78 112 4 | Rolowy 126 116 1 |
| Stamford 11741190 922 | Dalisburg 491 295 3 1 Shawn 324 224 |
| Stratford 45/540 2 6 | Thomaston 239 432-15 18 |
| Trumbull 179 158 17 | Forington 283 635 4 2 |
| Weston 110 95 1 West-port 434273 9 4 2 | Marien 47 88 1 |
| West-front 437273 9 4 2 Willow 198210 5 | Mashrigton 214 184 6 |
| | Matertown 185 346 3 |
| 12789125B 190 400 1 1 2 54 37 5790 108 202 18521 18373298 602 | Winchester 573 635 65 25 |
| | : Woodbury, 175 242-426 |
| | 57375790108202 7 2 |
| | |
| | |
| | |
| | |
| | |
| | |

[Connecticut State Archives, RG 6, Certified Voting Records, Vol 34.] We the undersigned having canvaised the Returne of the presiding officers of the Clective meetings in Nowns Districted of This State hereby declaw the following hamed person Selected months " 2 Scharles I. Mochece" " 3 John J. Wait " 4 Edward It. Seymour. Develop Secretary of State
Alfred Repodrich Treasurer

AMUKANOW Comptroller

| Acov 1886. Office of the State | Mov 1886 District No. 1. |
|---|---|
| Martford Oo. | Tolland lo. |
| Nactford 41844495720115 | Folland 116 142 8 |
| Avon 108 111 8 7 | Andover 55 58 5 |
| Berlin 214 268 232 | Bolton 51 67 6 |
| Bloomfield 138 187 16 1 | Columbia 80 83 3 |
| Bristol 628 667 158 | Coventry 180 202 30 |
| Burlington 92 141 4 | Ellington 115 161 1 12 |
| Canton 273 241 14 | Nebron 143 99 9 |
| East Granby 82 95 1 | Mansfield 197 123 29 |
| Cast Harrford 375 379 15 2 | · Somers 152 113 4 |
| East Mindsor 252 279 18 10 | Stafford 301 368 55 |
| Infield 609 455 158 | 10 nion 38 47 9 |
| Jamington 347 311 17 3 | Vernon 676 517 97 81 |
| Glastonbury 387 398 422 | Willington 11659 10 |
| Granby 197 150 2 | 2240203998261 |
| Hartland 78 74 2 | |
| Manchester 546 479 29 68 1 | |
| Marlborough 41 37 2 | |
| Mew Butain 1217 16.88 5700 | |
| Everyton 98 88 5 | |
| Hainville 210 199 31 | |
| Rocky Hill 93 139 15 | |
| Simsbury 215 186 226 | |
| Southington 541 536 7953 | |
| South Mendsor 162-187 12 Suffield 352-255 22 | |
| Mest Hartford 215 - 82 4 | |
| Wethershield 2115 11C 12 | |
| Windler 277 332 720 | |
| Methersfield 215 719 3 Mindsor Locks 162 281 211 | |
| 12308 12859280727 4 2 1 1 | |
| | [Connecticut State Archives, RG 6, Certified Voting Records, Vol 34.] |
| | Image courtesy of the Connecticut State Library] |
| | |

| 3 7.8 3 | 1 6 3 1 |
|---|--|
| 3 3 3 3 3 3 | A ignal Signal S |
| Nov. 1886 & 8 30 5 | Nov 1886 Signification |
| District 3 3 3 3 3 | District & S. S. |
| No. 2 3 3 8 3 3 | no 2. 3 3 3 3 3 |
| En Contract | 22 12 84 89 |
| New Havenbo | Middlesex Co. |
| New Havery 5255 7090 457 326 12 | Middletown 880 102480 73 |
| Beacon Halls 43 31 35 | Maddam 229 261 20 |
| Berhany 24 90 3 4 | Chatham 172 209 41 |
| Granfold 295 378 23 8 | Ohester 157 95 26 |
| Cheshero 196 220 23 | Olinton 170 139 20 |
| Derby 1339 1111 10253 | Cromwell 170 172 2 |
| East Staven 115-106 12 | Durham 111 97 7 |
| Guilford 315 220 656 | East Naddam 316 176 20 19 |
| Manden 288 267 419 | Esset 244 234 37 |
| Madison 198 95 6 | Widdlefield 106 46 1836 |
| Mériden 1620 1791 306 180 | Old Saybrook 139 106 6 |
| Milford 327 413 220 | Postland 354 224 219 |
| Mulford 327 413 220 Mangatuek 223 239 386 12 | Saybrook , 187 78 24 |
| North Branford 107 78 | West brook 106 65 16 |
| North Shaven 145 81 358 | 33923022-120363 |
| Orange 372 323 2227 | |
| Oxford 80 1/3 9 | |
| Rospect 65 39 3 | |
| Deymour 244 283 9 42 | |
| Southbury 152 125 | |
| Halling ford 393 508 32 | |
| Waterbury, 1986 1989 17272 | |
| Welcott 59 36 | |
| Nordbridge 98 59 1 9 | |
| 1401015708152997312 | |
| | |
| | |
| | |
| | [Connecticut State Archives, RG 6, Certified Voting Records, Vol 34.] Image courtesy of the Connecticut State Library] |
| | inage courtesy of the conhectical state Library |
| | |

| | 3 3 3 1 3 |
|--|--|
| to some I that had be | Nove 1886 3 3 2 4 3 |
| Nov 1886 7 3 3 3 | 1100 1000 10 10 10 10 10 10 10 10 10 10 |
| District 3 1 3 3 | District 3 3 3 3 3 3 3 3 3 3 3 3 3 3 3 3 3 3 3 |
| 203 3 3 3 3 3 | Mag. St. A. S. |
| | The state of the s |
| New Dondon Co | Mindham Co. |
| New London 890 874182 | Brooklyn 147 111 23 |
| Nauvich 16821711138 7 | Ashford 77 138 17 |
| Boznah 80 64 4 | Caritarbury 109 154 3 |
| Bolchester 303 239 23 East Lynne 179 146 16 | Salford 62 57 6 Bailford 83 78 11 |
| East Lynne 179 146 16 Tranklin 70 53 3 | Nampton 79 55 4 |
| Diewold 214 204 15 3 | Killingly 563 304 47 1 |
| Groton 439 488 69 | Clainfield 3 115 254 13 |
| Schanon 181 106 38 | Gronifeet 144 72-17 |
| Sedyard 104 116 21 | Outnam 379 279 32 26 |
| Lighon 118 84 3 | Scotland 58 4514 |
| Syme 101 97 17 | Stirling 116 69 11 |
| Mantville 259 246 9 | Skompson 231 181 9 |
| North Stonington 219 182 | Mindham 642 63879 |
| Eld Lyme 69 136 7 | Modelock 263 104 33 |
| Theston 208 293 12 1 | 32582539319126 |
| Salen 72 52 6 | |
| Storington 545 667 88 | |
| Voluntown 122 67 7 | |
| Materford 185 243 83 | |
| 6108 6179 747 7 3 1 | |
| | |
| | |
| | |
| | |
| | The state of the project of the state of the |
| | |
| | |
| | [Connecticut State Archives, RG 6, Certified Voting Records, Vol 34.] |
| | Image courtesy of the Connecticut State Library] |
| | |

| Mile J. Branges Suring Brush Manchester Suri | Residence of Stanford Holes of Stanford Holes of |
|--|--|
| Fairfield 60 Bridgeport 26412932412-120 Danbury 1162-125951161 Bethel 343 382 30 Broodfield 108 118 -3 Danier 184 199 5 | Ditchfield Co. Ditchfield 744 362 39 1 Barkhamsted 120 134 2 9 Bethlehem 90 69 Bridgewater 42 100 3 Danaan , 88 105 18 1 |
| Easton 119 84 4 Fairfield 322 355 15 Greenwich 752 670 11 1 1 Muntington 350 2374820 Monwe. 130 122 7 7 New Canaan 312 263 230 New Vairfield 56 104 4 | Dolebrook 91 120 8 bornwall 73 211 21 Boshen 80 98 4 9 Hawinton 109 52 21 Ment 127 174 10 Morris 52 76 8 1 New Hanford 276 230 20 |
| Newtown 189 570 2 Nowaek 1450 1210 2745 Gedding 181 128 1 Gidgefield 316 155 1 Stamford 1080 10.08 57 | New Milford 344 533 18 North Canaan 119 201 2 2 North Canaan 119 201 2 2 North Canaan 119 201 2 2 Olymouth 224 175 25 26 Goxbury 110 122 1 Salisbury 250 462 4 Sharon 189 279 5 |
| Stratford 464 369 37 39 3 Frumbull , 157 177 7 Weston 111 94 6 Westfort 264 310 11 Wilton 219 172 10 11017 10857559 695 1 1 3 | Thomaston 325 168 8234 Tonington 516 341 91 Marien 52 78 2 Machington 193 181 9 Matertown 221 172 18 5 Winchester 576 622 34 |
| | Moodbury 187 186 41 4897 5381 129387 210 12 9 [Connecticut State Archives, RG 6, Certified Voting Records, Vol 34.] Image courtesy of the Connecticut State Library] |
| | |

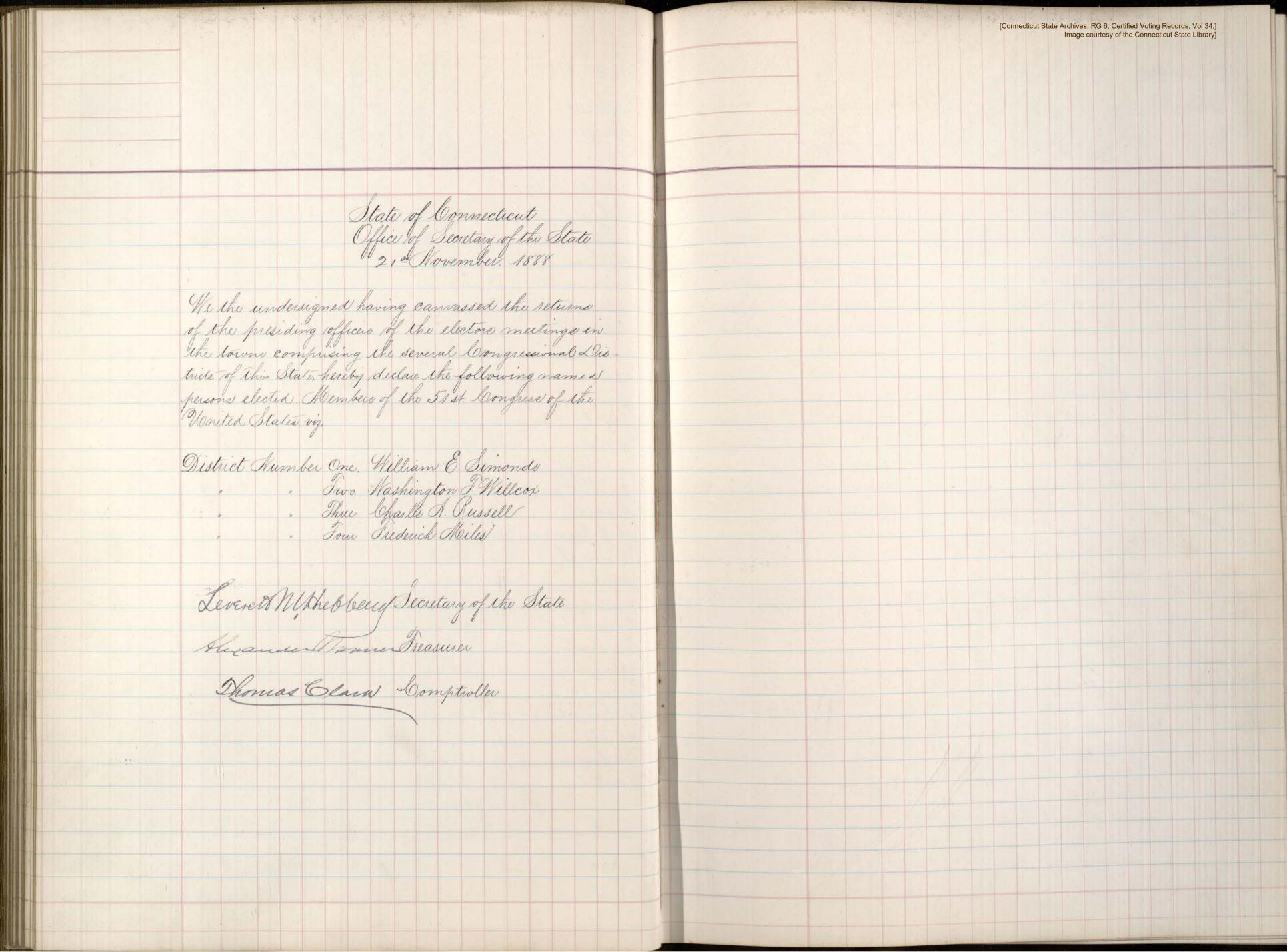
State of Connecticut Office of Secretary of State My the undersigned having canvassed the returns of the presiding officers of Compyeing the serve Congressional Districts of this State hereby declared the Gollowing named Jumen Sected Members of the 50 ch. Congress of the United States viz: Dietret Number One. Nobert J. Vance "The Carlos French" "Three Charles of Gusulle "Tour Miles J. Granger Decretary of State Valentine B. Chamberlain Freasurer LI mens on Comptroller [Connecticut State Archives, RG 6, Certified Voting Records, Vol 34.] Image courtesy of the Connecticut State Library]

[Connecticut State Archives, RG 6, Certified Voting Records, Vol 34.] Nov. 1888 Nov 1888 District District Tolland Co. Martford Co. hallord, Tolland 136 129 13 31157 5706 131 16 Andover 62 51 2 avole. 119 137 5 57 64 4 Dulin Sollow 144 285 22 1 dumbia Sloomfuld 86 92 6 150 202 10 Dustol coventry 232 213 18 747 756 65 Sulington Ellington 185 176 18 100 163 4 Nebeon 148 108 14 Carton 316 243 8 Mansfield 254 135 28 Fast Granby 87 110 2 Cast Startford 496 416 15 1 Somes 146 125 13 Cat Windsor 324 309 8 Stafford 412 430 49 Union Consuld 60 52 9 714 549 71 Tamington 333 347 13 anow 832 762 43 Glaston burg Willington 135 73 5 442 451 24 4 Tranks 1 2725 2430 224 196 149 12 Natidad 95 71 3 Hancheder 778 555 58 1 Parlborough 36 51 2 Hew Britain 1687 1908 118 3 navington 100 98 6 Stainville 272 190 30 Rocky Hill 116 131 2 Simsbury 242 141 26 Douthington you 614 31 Douch Windsor 194 196 17 Sufulde 413 328 18 1 West Harford 281 119 2 Hubersticked 250 138 2 Mindsor Gocks 200 299 6 331 315 41 6 15830 150/2758 33 1 1 2 1 1 1 Would 15536 15 012 755 83 1 1 2 1 1 1 2725 2420 224

| | [Connecticut State Archives, RG 6, Certified Voting Records, Vol 34.] Image courtesy of the Connecticut State Library] |
|--|--|
| Nov. 1888 4 2 3 3 3 3 | Nov. 1888 4 4 3 |
| District 3 4 3 1 3 1 3 1 3 1 3 1 3 1 3 1 3 1 3 1 | District 3 40 8 |
| No. 2. Bright Bright | No 2 |
| P. 19 9 9 9 9 9 9 9 9 9 9 9 9 9 9 9 9 9 9 | |
| New Havenbo | Moiddlesex Co. |
| New Haven 7881 9625272 12 | Middlitown 1330 1352 61 2 |
| Qedoon Tallel 42 31 4 | Maddam 260 273 3 |
| Betharry 42 94 3 | Schatham 199 221 42 |
| Szanjold 365 474 14 | Achester 176 111 27 |
| Cheshire 226 232 20 | - Clinton 227 125 10 |
| Derby 1661 1612 47 Part Staven 121 102 4 | Cromwell 334 171 2 |
| | Dicham 114 98 10 |
| Juilford 365 271 48 | . Gast Saddamisur 249 17 |
| Saluden 364 356 26 | Oddex 314 227 25 |
| Madison 218 148 11 | Killingworth 66 144 9 |
| Accuden 2387 2495 102 1 1 | Meddlefield 122 48 23 |
| Meddlebury 40 44 14 | Old Saybrook 162 137 3 |
| Allford 416 1140 12 3 | Costland 492 371 3 |
| Nationatuck 624 505 26 | Day brook) 214 107 17 |
| North Branford 119 95 6 | Mestbrook 125 100 12 |
| Arth Staven 284 107 53 | 4379 5573 244 2 |
| (Crange 477 370 20 1 | |
| Gold 108 113 7 | |
| Physpect 72 36 6 | |
| Daymour 447 235 26 | |
| Wallingford 541 490 33 | |
| | |
| Holoott 61. 44 3 | |
| | |
| Trood bredge 122 64 8 1 2 1 1 7 | |
| 1 1 1 1 1 1 1 1 1 1 1 1 1 1 1 1 1 1 1 | |
| 2015 / 25-52-7 | |
| | |
| | |
| | |
| STATE OF THE PARTY | THE STATE OF |

| me de la companya della companya del | [Connecticut State Archives, RG 6, Certified Voting Records, Vol 34.] Image courtesy of the Connecticut State Library] |
|--|--|
| Nov. 1888 9 9 9 | Nov. 1888 & 2. 6 3 |
| District 3 7 8 8 | District 3 3 3 |
| No. 3. | No. 3. 3 3 3 3 |
| of the first | The state of the s |
| New Loondon Co | Windham Co. |
| New Loondon 1179 1306 141 | Brooklyn 163 163 19 |
| Nouvich 21662213 86 | Ashford 109 120 12 |
| Bozrah 93 120 | Canterbury 112 140 13 |
| Colchester 298 266 16 | Chaplin 80 63 4 |
| Oget Doyone 216 184 19 | Eastford 90 79 8 |
| Franklin 81 56 8 | Stampton 86 67 4 |
| Gueroold 279 262 6 | Rillingly 693 474 41 Plainfield 413 302 12 |
| Lebanon 603 616 52 Lebanon 239 130 30 | Comfeet 174 78 18 |
| Loldyard 114 140 9 | Outram 531 415 28 |
| Liebon 54 84 3 | Scotland 72 46 16 |
| Loyone 132 107 9 | Sterling 117 92 10 |
| Montville 269 302 9 2 1 | Thompson 369 219 10 Windham 799 776 68 1 |
| North Stonington 238 143 2 | Windham 799 776 68 1 |
| Old Soyane 102 158 7 | Goodstock 329 163 34 |
| Greston 274 338 12 | 4/36 3.197 297 1 |
| Jalem 83 56 2 | - Lu 314 2197 |
| Sprague 84 118 5 | |
| Stonington 683 794 89 | |
| Waterford 240 311 46 | |
| Materford. 240 311 46 7574 7765 331 2 1 | |
| Minsham 4136 3197 | |
| 11710109:2 | |
| | |
| | |
| | |
| | |
| | |
| | |
| | 25 |
| 11 PM 7574 7765-851 2 1 | 4136 3497 297 / |

| mauni mauni | [Connecticut State Archives, RG 6, Certified Voting Records, Vol 34.] Image courtesy of the Connecticut State Library] |
|--|--|
| Mov. 1888 3 2 2 2 2 2 2 2 2 2 2 2 2 2 2 2 2 2 | Nov. 1888 4 933 4 1 |
| | |
| District & Bold & 3 | District 9 3 3 3 3 3 |
| No. 4 Coping Cop | No. 4 3 3 3 6 5 |
| 18 000 612 0 1 | 1 2 6 6 1 6 3 |
| Jairfield Co. | Ditchfuld Co. |
| Bridgeport 4207 4829 89 27 1 | Ditchfield 291 447 28 |
| Loanbury 1936 1891 151 | Carlhameted 182 124 2 |
| Sethel 442 296 16 | Bethlehem 87 68 8 |
| Brookfield 119 128 1 | Bridgewater 43 121 6 |
| Lasin 238 249 2 | Carlaan 123 130 21 |
| Caston 138 98 5 | (cylehrook) - 99 126 3 |
| Jacofield 400 424 20 | - Carninall 135 171 22 |
| Greenwich 833 942 23 | Duchen 95 184 11 |
| Auntington 444 318 41 | Marwondon 123 81 37 |
| Mensol 126 137 6 New Canaan 316 266 31 | School 160 161 12 |
| New Rainfield 70 95 3 | Maris 58 97 6 New Harford 311 234 13 |
| Newtown 215 613 5 | New Milford 466 608 10 |
| Nouvalk) 1952 1580 128 | Narxogk 206 97 15 |
| Redding 193 133 2 | Nouth Canaan 162 219 6 |
| Ridgefiller 311 190 2 | Mymouth 240 212 50 1 |
| Shirinan 108 78 3 | Roybury 120 181 3 |
| Stanford 1517 1475 60 | Salieberry 339 413 9 1 |
| Stratford 619 1511 17 | Shawer 242 306 6 |
| Trumbull 152 174 8 | Throneston 1134 268 25 1 |
| Weston 116 82 9 | Journalon 665 412 33 |
| Westport 301 476 12 | Hanin 77 51 3 |
| Millon 213 189 10 | Mashington 188 201 KB |
| 149651517464427 1 1 | Watertown 257 215 21 |
| 1496 5 899 4 499 29 1 1 1 | Ninchester 719 633 42 |
| 7. 510 2.00 11 | Moodberry 246 185 41 |
| | 6038 5803 447 / / |
| Newport of Secretary | TAY IN THE PARTY OF THE PARTY O |
| 28 4 6 3 209 7 7. | |
| | |
| | |
| | |
| | |



| | | and the same of th | | norde if | [Connecticut State Archives, RG 6, Certified Voting Records, Vol 34.] Image courtesy of the Connecticut State Library] |
|------|------------------|--|--|---------------|--|
| | Nov. 1890 | The state of the s | Nov. 1890. District | 10. 150. | |
| | District | | District | all c | |
| | No. 1. | 13 2 2 1 3 3 3 3 3 3 3 3 3 3 3 3 3 3 3 3 | No 1. | hillie | |
| | Mariford Co. | 26 2 2 2 2 2 2 2 2 2 2 2 2 2 2 2 2 2 2 | Tolland Co. | 11 0 | |
| | 11/1/2 | WARE COM. 44 | Tolland | 112 129 10 | |
| | | 101 143 1 | Andover | 52 41 5 | |
| | 200 | 246 243 14 | Bolton | 44 62 10 | |
| | (2) | 147 160 16 | Columbia | 83. 86 6 | |
| | 7:77: | 749 741 40 1 | Coventry | 176 198 18 | |
| | 10 | 95 133 3 | Ellington ' | 101 17511 | |
| | | 301 220 10 | debion | 132 85 7 | |
| | East Granly | 83 91 1 | Mansfield | 169 162 18 | |
| | Cast-Hartford | 372 438 12 | Somew | 160 108 6 | |
| | East Mindson | 281 276 15 | daford | 378 37237 | |
| Ш. | Enfield | 382 303 44 | Whion | 45 45 6 | |
| Ш | Jamineton_ | 307 320 10 | Vernon | 701 793 36 | |
| Ш | Fig. 1 | 425 32227 | Millington | 116 66 6 | |
| Ш | Granby | 184 111 10 | | 2269 2322 175 | |
| | Nattand | 75 59 1 | | | |
| | | 672 494 44 111 | The state of the s | | |
| | Marlborough | 39 40 3 | | | |
| | 7. | 1467 1840 85 1 44 | - | | |
| | | 88 93 7 | | | |
| | | 218 206 20 | | | |
| | | 83 130 1 | | | |
| | | 240 125 17 | | | |
| | Douthington | 585 547 37 | | | |
| | Quelle It indso. | | | | |
| | Duffeld | | | | |
| | Mest Sayford | | | | |
| i | Helhersweid | 262-126 | | | |
| | Thindso Docks | 026 276 33 | | | |
| | | | | | |
| | | 1318913873643 2 45 1 1 | | | |
| Mr- | | | | | |
| | | | | | |
| SAL. | | | | | |

| | Mand | [Connecticut State Archives, RG 6, Certified Voting Records, Vol 34.] Image courtesy of the Connecticut State Library] |
|-----------------------|--|--|
| | Nov. 1890 2 3 3 3 3 3 3 3 3 3 3 3 3 3 3 3 3 3 3 | District No. 2. |
| | District & Bright | District 3 3 |
| | No. 21 mind of the safe of the | No. 2. 13 1/18 1 |
| market and the second | 1 1/2 2/2 2/2 | |
| and the same of | New Naven Co | Moiddlesex Co |
| | New Staven 6366 875019415 | Middletown 1044 1260 60 |
| | Waterbury 2124 2742 46 | Staddam 256 200 6 |
| | Ansonla 949 97740 | Chatham 168 236 33 |
| | Deacon Talls 43 32 7 | Chester 162 89 25 |
| | Bethamy 29 87 1 | Clinton 186 111 12 |
| | Branford 338, 461 11 | Oromwell 178 191 4 |
| | Cheshire 216 203 14 | Durham 112 96 12 |
| | Derby 495 716 8 East Naven 111 104 7 | Cast Staddam 253. 214 13 |
| | | Essex 27223827 |
| | Guilford 296 193 44 | Killingworth 51 72 |
| | Starnden 316 310 18 | Middlefield 102 57 19 |
| | Madison 189 113 7 | Old Saybrook 147 102 1 |
| | Menden 1935 2502 130 | Cortland 429 225 10 |
| | Middlebury 63 42 13 | Saybrook 181 88 15 |
| | Milford 379 443 9 | Hestbrook 102 42 18 |
| | Nangatuck 370 640 32 | 36433251255 |
| | North Branford 106 76 8 | |
| | North Naven 213 124 38 | |
| | Prange 4315 399 19 1 | |
| H | Oxford 99 88 3 | |
| | Chospect 51 39 8 | |
| | Seymour 356 263 28 | |
| | Southbury 123 118 2 | |
| | Wallingford 44259718 | |
| | Moleott 50 35-1 | |
| | Moodbridge 99 648 | |
| | 16193 20116 414 15 1 | |
| | | |
| | | |
| | | |
| | | |
| | | |
| | | |

| The second secon | [Connecticut State Archives, RG 6, Certified Voting Records, Vol 34.] Image courtesy of the Connecticut State Library] |
|--|--|
| Nov. 1890 3 3 3 | Nov. 1890 3 33 |
| 1 3 3 3 3 3 3 3 3 3 3 3 3 3 3 3 3 3 3 3 | |
| District 3 man | District of the state of the st |
| 11 010, 0, 3 gggs | 010.0. July 2 2 3 |
| A la | Windham Co. |
| New Dondon Co. | |
| New Dondon 1140 1073 107 2 | Brooklyn 153 150 18 Ashford 98 125 4 |
| Rowich 2085 2025 61 Boznah 88 106 4 | |
| Colchester 294 271 11 | Canterbury 88 133 18 Ishaplin 58 63 4 |
| East Dyme 211 172 22 | Eastford 85 59 7 |
| Tranklin 67 53 5 | Kampton 85 70 5 |
| Griswold 251 242 7 | Killingly 547 371 29 |
| Groton 494 516 40 | Clainfield 399 271 4 |
| Debanos 193 128 30 | Tomfiet 132 61 8 |
| Loedyard 103 119 6 | Julnam 511 332 12 |
| Lisbon 41 58 3. | Scotland 72 43 7 |
| Darme 104 85 3 | Sterling 114 96 6 |
| Montville 246 268 4 | Thompson 287 176 6 1 |
| North Stonington 212 126 3 | Mindham 751 733 80 |
| Old Dyme 120 116 4 | Woodstock 293 105 17 |
| Cheston 274 290 7 | 3673 2788 225 1 |
| Salem 76 53 3 | |
| Sprague 63 81 9 | |
| Stoninaton 502 631 96 | |
| Voluntown 106 84 | |
| Waterford 198 264 45 | |
| 6868 6761 470 2 | |
| | |
| | |
| | |
| | |
| | |
| | |
| | |
| | |
| | |
| | |

| Jackel de. (B) hadaphart sourgegey 1 1 Lichild Co. 1 12 13 14 15 16 16 16 16 16 16 17 17 | Aov. 1890 District No. 4 | Padenik Wiles Potest E. De Galdwin Lyanam D. Baldwin Robert B. Clarkon Rosa C. Woulding Got. De Frest | [Connecticut State Archives, RG 6, Certified Voting Records, Vol 34.] Image courtesy of the Connecticut State Library] Alov, 1890 Quitaich Alov, 4890 Alov, 48 |
|---|---|---|--|
| | Bridgeport Danbury Bethel Brookfield Dasien Easton Fairfield Greenwich Mentington Moonroe Mew Gairfield Mewtown Mowalk Pedding Ridgefield Sherman Stamford Stanford Stanford Mestford Mestford Mestford | 1652 1796111 H31 257 9 90 129 2 230 204 123 112 4 314 338 13 719 749 29 393 266 35 101 132 5 101 132 5 101 27 3 192 622 3 1635 1570 70 170 127 3 290 167 111 60 6 1330 1403 44 281 221 107 163 4 98 80 3 191 352 5 179 167 8 | Buthlehm 89 55 8 Budgewater 41 98 2 Canaan 128 101 12 Colebrook 93 97 4 Cornwall 122 138 16 Soshen 80 90 5 Nauwinton 112 76 15 Nemk 146 130 11 Morris 51 93 1 Lew Halford 389 523 5 Norfolk 147 120 11 North Canaan 146 183 2 Clymouth 198 189 44 North Canaan 146 183 2 Sharort 198 271 3 Shornaston 311 300 26 Sowington 692 448 24 Narch 51 70 3 |

[Connecticut State Archives, RG 6, Certified Voting Records, Vol 34.] Image courtesy of the Connecticut State Library] State of Connecticut Office of Secretary We the undersigned having carrassed the returns of the presiding officers of the electors meetings in the Town comprising the several Congressional Districts of this State, hereby declare the following named persons elected Members of the 52 nd Congress of the Vonited States Soewis Sperry, Washington & Willcox. District No. 1. Charles of Russell! Robert E. De Forest A. Jay Walsh, Secretary Throsolomy Treasum holothight Competedler

| The state of the s | [Connecticut State Archives, RG 6, Certified Voting Records, Vol 34.] Image courtesy of the Connecticut State Library] |
|--|--|
| Nov. 1892 3 8 3 8 8 3 8 8 3 8 8 3 8 8 8 8 8 8 8 | Nov. 1892 3 3 3 3 |
| | District 3 |
| District District | No. 1. |
| 1 40 1 4 1 4 1 4 1 4 1 1 1 1 1 1 1 1 1 1 | La di Talia |
| Startford Co | Tolland br |
| Harlford 6571.536418852 46 2 1 | Tolland 148 109 9 |
| Avon 146 122 45 | Andover 41 65 2 |
| Berlin 297 286 18 | - Bolton 42 49 8 |
| Bloomfield 190 125 8 | Columbia 81 88 6 |
| Bristol 893 843 59 64 2 | Soventry 229 217 16 |
| Builington 166 90 1 4 | Ellington 177 159 8 3 |
| Ganton 266 304 20 | Albron 93 135 1 |
| East Granby 93 98 | Mansfield 189 206 29 |
| East Hartford 515 509 15 32 | Domers 133 169 5 |
| Gast Windson 293 343 14 | Stafford 460 438 17 |
| Explied 552 707 55 1 1 | Whiom 59 46 3" |
| Farmington 362 329 12 17 2 1 | Olmon 830 860 42 45 |
| Glastonbury 373 43426 8 | Willington 73 117 6 1 |
| Granby 135 191 14 | 2583 2638 184 1 48 |
| Martland 63 92 2 | 100.0 |
| Manchester 579 879 57 35 Martborough 60 39 3 | |
| | |
| Mewington 106 90 8 | |
| Élainville 208 257 25 | |
| Grocky Hill 121 112 6 | |
| Simsbury 160 260 22 | |
| Louthington 614 687 38 2 | |
| South Windsor 199 211 13 2 | |
| Suffield 317 467 14 1 | |
| West Hantond 125 281 18 1 | |
| Wetherfuld 149 284 3 | |
| Minder 330 388 34 1 Minden Loveke 334 216 5 1 | |
| | |
| 16483 15848 868 221 60 2 1 1 2 1 2 | |
| 1906I MET DEMANDED 198 | |
| | |
| | |

