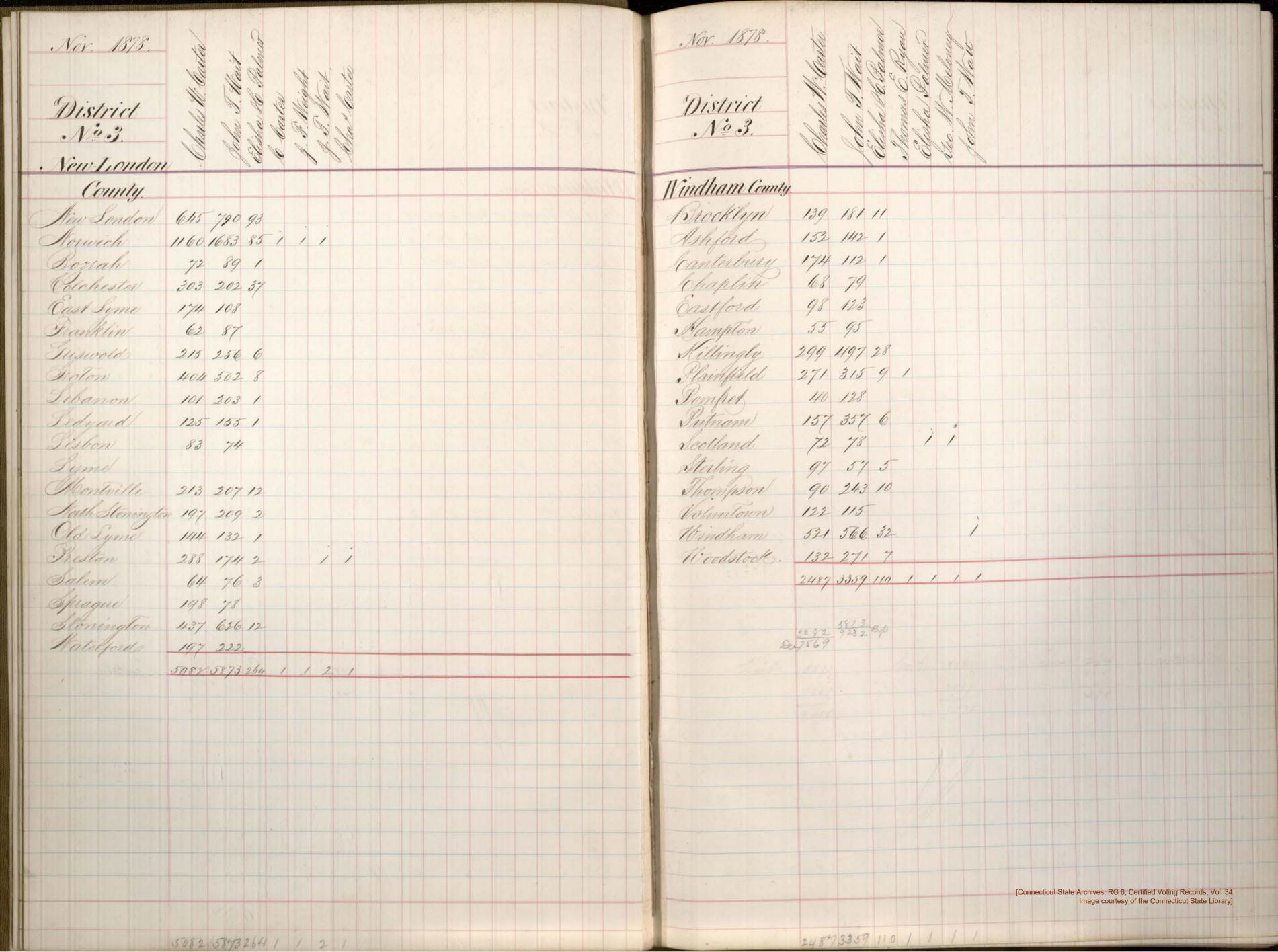
| Votes of 1 2 3 4 5 1 7 8 9 10   | 12 13. 14 15 11 17 18 19 20 21 22 23. 24 25. 26 27 29 29 Connecticut State Archives, RG 6, Certified Voting R Image courtesy of the Connecticut  |  |
|---|--|--|
| the Electors for  | 2 2 2 2 2 2 2 2 2 2 2 2 2 2 2 2 2 2 2  |  |
| Representatives in the  | 1 1 1 1 2 1 1 1 1 1 1 1 1 1 1 1 1 1 1 1  |  |
| United States   | Somothy Pm<br>Seth O Staple<br>Sharles Denis<br>Thomas Sulid<br>Thomas Sulid<br>Thomas Sulid<br>Thomas Sulid<br>Thomas Sulid<br>Thomas Sulid<br>Shange Hount<br>Shange Hount<br>Town Sulide<br>Town Stading  |  |
| as returned to the Secretary & Fr. 3 & 3 & 3 & 3 & 3                        | The state of the s |  |
| Office April 1821 - 2 5 5 5 5 5 5   | Sennal Sommer Standing of Sommer Standing of Sommer |  |
|   | 2 2 2  |  |
| Country of  | 3.53.53  |  |
| Country of<br>Hartford_   |  |  |
|   |  |  |
| Hartford 160 166 162 166 162 160 154 2 4 8                                  | 5 2 1 1 1 1 1 1 1 1 5  |  |
| Berlin ho ho ho ho ho 39 13 1   | 1 53 53 53 53 53 54 24   |  |
| Burlington 44 45 43 45 44 42 40 3   |  |  |
| Canton 20 20 20 20 20 14 3 16   | 15 1 14 1 12 15 14   |  |
| East Hartford . 15 15 15 15 15 57 7   | 4 3  |  |
| East Windsor . 88 88 88 88 87 88 87 23                                      |  |  |
| Enfield 9 9 6 8 6 7 9 12 3 1  |  |  |
| Farmington . 12 12 13 13 13 8 10 12 6                                       | 14 13 14 2   |  |
| Glastenbury . 97. 99 99 99 99 99 96 5 3<br>Granby 32 38 37 38 36 35 30 7 10 | 1 2 3 3 3 3 3 3 3 3 3 3 3 3 3 3 3 3 3 3  |  |
| Hartland 11 11 11 11 11 11 6 3  | 1 2 2 1 2 2 2 2 2 2 2 2 2 2 2 2 2 2 2 2  |  |
| Marlborough 14 14 14 58 14 14 14. 44  | 44 44 44   |  |
| Demsbury 24 60 61 12 62 62 55 1 46  | 20 120 Car   |  |
| Southington . 35 34 35 32 32 29 18 16                                       | 2 20 20 20 20 20 20 20 20 20 20 20 20 20   |  |
| Suffield 85 81 81 82 82 82 73. 3 4<br>Wethersfield 55 55 55 55 55 45        | 16 16 26 26 16   |  |
| Windsor 54 54 56 56 55 54 28 5 15 2   | 10 10 10 10 10 10 10 10 10 10 10 10 10 1   |  |
| 916 962 957 1009 889 939 818 119 73 93                                      | 95 33 131 120 12 1 2 6 19 33 1 3 1 2 1 53 114  |  |
| 916 9 2 957 1000 889 939 818 119 -73 93                                     | 95 33 131 120 12 1 2 6 19 33 1 3 1 2 1 53 114  |  |
|   |  |  |
|   |  |  |
|   |  |  |
|   |  |  |
|   | 2. 2. 2. 2. 2. 2. 2. 2. 2. 2. 2. 2. 2. 2   |  |

| Construct of Banders o | District  Oistrict  No. 1.  One of Control  On |
|--|--|
| Hartford County.   | T'olland County.   |
| Hartford 3274 3843 385 7 1 2 1 1   | Folland: 153 125   |
| Avon 100 119   | Andover 57 70 1  |
| Berlin 235 239 2 14  | 13 olton 73 61 3   |
| 13 boomfield 198 121 1 3   | Columbia 83 73 4 4   |
| 13 listol 496 466 29 5   | Coventry 237 189 7   |
| Builington 128 78  | Ellington 207 138 3  |
| Canton 178 313   | Hebron 116 131   |
| Cast Granby 113 68   | Mansfield 157 236  |
| Cast Martford 307 344 1 11 11  | Somers 123 158   |
| Cast Windsor 244 277 2 2   | Stafford 389 381 2   |
| Enfield 293 607 45 4   | Union 87 63 2 1  |
| Farmington 244 292   | Vernon 381 651 11  |
| - Hastohbury 316 385 12 19   | Willington 53 140 5 1  |
| Franky 169 209   | 2116 2416 1 35 4 3 1   |
| Martland 58 68 . 12  | 9.780 11.765   |
| Manchester 378 580 3 9 ;   |  |
| Marthorough 54 50  |  |
| New 1 Fritain 1116 1202 2 27   |  |
| Howington 111 55   | 12765 9780   |
| Halinville 114 187 4 ; 48  |  |
| Simboling 200 212 13   | 141878p 2287   |
| Southington 295 515 155  |  |
| South Windsor 169 196 1  | 10.62  |
| Suffield 340 4222  |  |
| Most Hailford 83 194   |  |
| Wethersfield 119 241 i   |  |
|  |  |
| Mindsor 154 223 222<br>Mindsor Socks 173 141   |  |
| 97811176546357 1 3 1 1478 3 1 1 1 148  |  |
|  | [Connecticut State Archives, RG 6, Certified Voting Records, Vol. 34 Image courtesy of the Connecticut State Library]  |
|  |  |
| 978017654635713114783111148  | 21/624/6/30/13/8/3   |

| Nov 1878. B. Malling Sand Sand Sand Sand Sand Sand Sand Sand | Nov. 1878.  District  No 2.   |
|--|---|
| Nin Haven Gunty  | . Middlesex County  |
| New Hiren 5869 3696 39 1 4                                   | Widdletown \$60 1023 18   |
| Deacon Falls 38 42 1   | Haddam 264 173 1  |
| Buthany 79 15 9  | Chatham 201 165   |
| I Wanford 413 192 4.   | Chester 88 145 5  |
| Cheshine 226 220 15  | Schielen 131 164 5  |
| Derly 948 835 11<br>East Haven 303 309 5                     | Cronwell, 159 192 1   |
|  | Ducham 131 117  |
| Quitford 233 266 16  | Cast Haddon: 268 292 7  |
| Handen 287 132 6   | Carel 221 172-15  |
| Madrion 135 215 1  | Killingworth 91 114   |
| Middlebury 35 76 2   | Petraldlefield 68 99 11<br>Old Saybrock; 122 132 2  |
| Milford 408 297 11   | Portland 258 293 3  |
| Pranzativet 1116 263.23                                      | Sautrock 104 179 3  |
| Hall Worled 87 126 1   | Westbrook 87 93   |
| Math Naven 101 128 23  | 31153 3283 71   |
| Clange 278 320   |   |
| Oxford 122 101 7   |   |
| Leospect 47 72   |   |
| Degerrant 183 25H 2  |   |
| Doublebury 182 134 5   |   |
| Mallengford 395 263 3  | (34) 4219 ap  |
| Materbury 1423 1307 5<br>Malcott 54 46                       | a. Ferro  |
| Trocollidge . 110 104  |   |
| 15451 Ingulizza 1 4 1 1 3                                    |   |
|  |   |
|  |   |
|  |   |
|  |   |
|  | [Connecticut State Archives, RG 6, Certified Voting Records, Vol. 34 Image courtesy of the Connecticut State Library] |
|  |   |
| 13457 10946 224 1 4 1 1 3                                    | 3053 8413 41  |

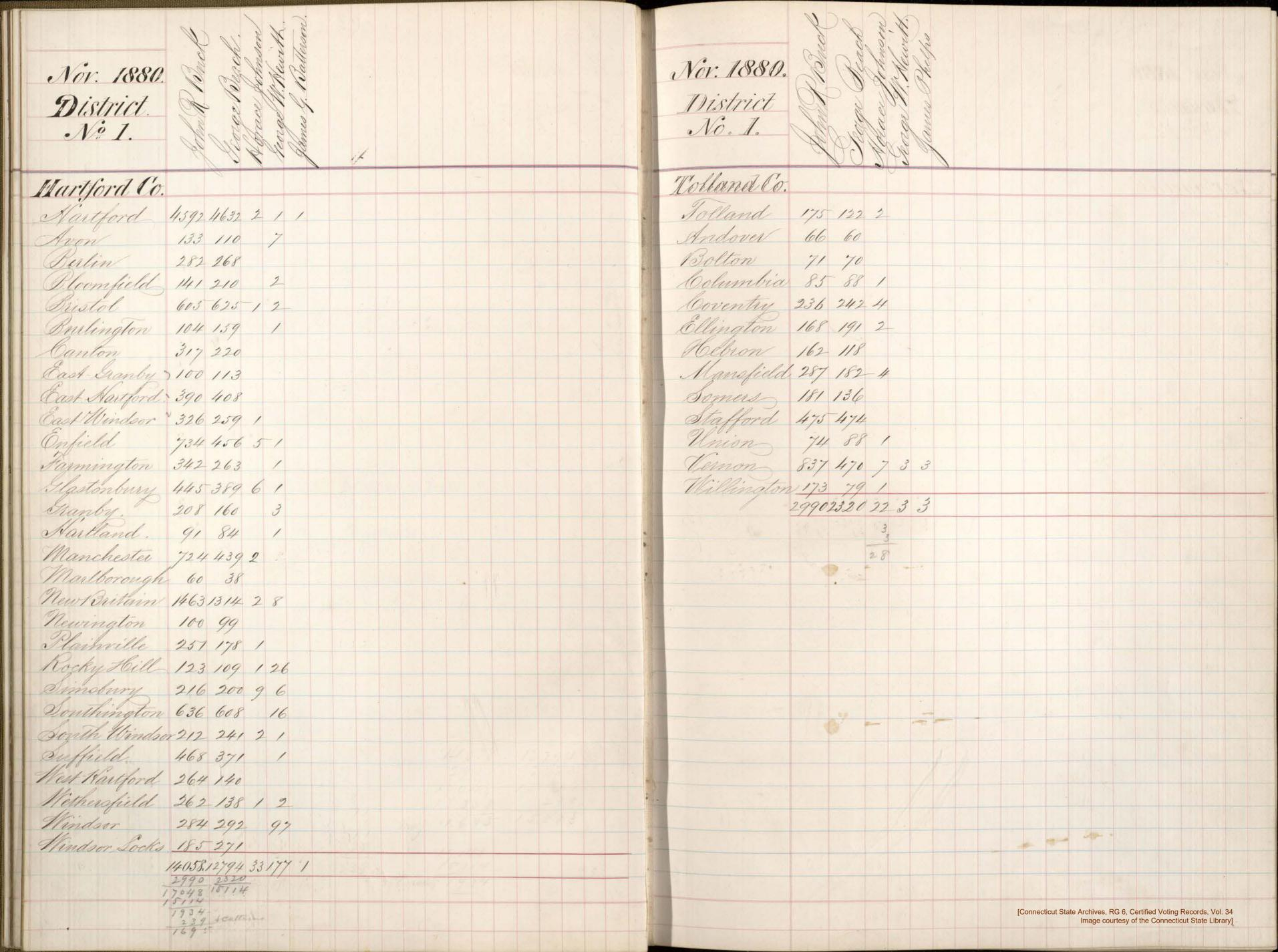


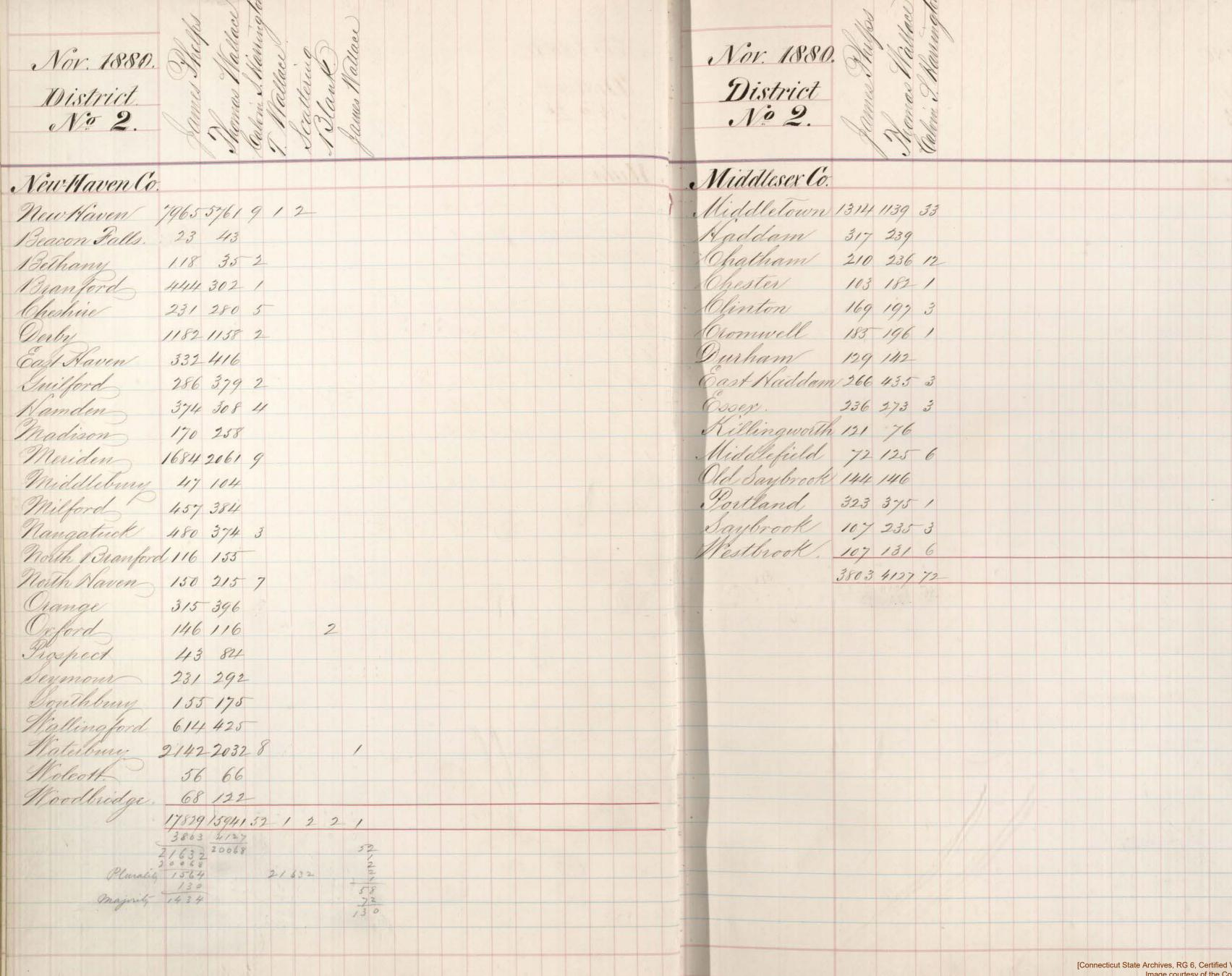
| Man 1878 M. J.   | Nov. 1878. 19 3 3 3 3 3 3 3 3 3 3 3 3 3 3 3 3 3 3  |
|--|--|
| Nov. 1878.   | The state of the s |
| District 1 1 2 1 2 2 2 2 2 2 2 2 2 2 2 2 2 2 2       | District 1 3 3 3 3 3 3 3 3 3 3 3 3 3 3 3 3 3 3   |
| No4. 1 3 3 5 6 6 3 8 8 8 8 8 8 8 8 8 8 8 8 8 8 8 8 8 | No.4. In his   |
|  | Litablield C   |
| Pairfield County .                                   | Litchfield County.   |
| Danbury 604 900 211 51                               | Sitchfield, 279 335 21   |
|  | Barkhamsted 171 108 41 1   |
| 1 Sethel 254 263 2 1                                 | Bethlehem 88 80  |
| 13100Kfield 117 128 4                                | Bridgewater 119 37   |
| Darien 184 173                                       | Canaan 143 131 6 3   |
| Caston 131 142 2 2                                   | Colebrook 119 6724   |
| Pairfield 262 371<br>Greenwich 535 693 49            | Cornwall 179 193 2 Soshin 102 106 6 1  |
| Reenwich 535 693 49<br>Montington 196 247 18         | Marwinton 83 144 2 2   |
| Montoe 140 160 1                                     | Kent 163 119   |
| New Caneau 272 284 1                                 | Morris 95 81   |
| New Fairfield 104 39 11                              | New Hartford 157 281 31 2  |
| Newtown 365 176                                      | New Milford 510 341 2 3 1  |
| Morwalk 816 1026226 3 3 1 1                          | North Canaan 241 95 5 1  |
| Redding 159 189 4                                    | Morfolk 97 167 2   |
| Ridgefield 176 241 14                                | Flymonth 164 238 3 11  |
| Sherman 69 141                                       | Roxburg 130 95 1   |
| Stamford 737 869 107 2 1 2 2                         | Salisburg 441 301 6 20 1   |
| Stratford 259 420 85                                 | Sharon 295 210   |
| Trumbull 161 142 14                                  | Thomaston 125 283 78 14  |
| Weston 102 88  | Torington 330 402 4 2  |
| Mestport 263 286 4 5 1 4 1                           | Maken 81 73 3  |
| Willon, 196 213 6                                    | Washington 174 152   |
| 7883 9138 1431 7 1 11 1 7 6 1 6 1 2 2 1              | Waletown 171 206 3   |
|  | Winchester 391 445 187 9   |
|  | Modbury 181 279 5  |
|  | 5029496939265 120 1 1 4 2 2  |
|  | 2883 9138<br>Dury 291 2 141 07 Pap   |
|  |  |
|  |  |
|  | [Connecticut State Archives, RG 6, Certified Voting Records, Vol. 34 Image courtesy of the Connecticut State Library]  |
|  |  |
| 4883 91381431 7 1 1 11 1 7 6 1 6 1 2 2 1             | 5029 4469 302 65 1 20 1 1 4 2 2  |

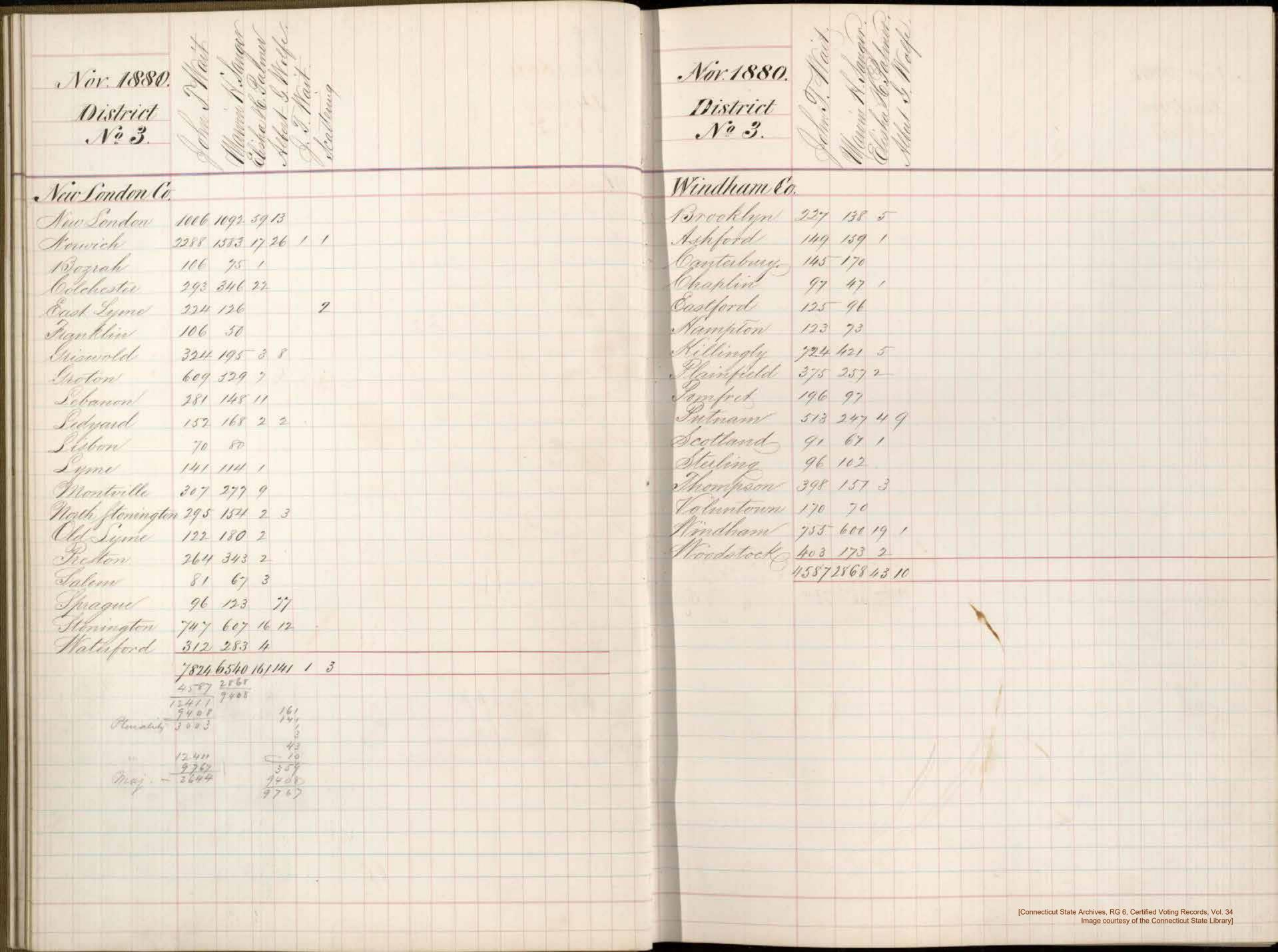
Thate of Connecticut

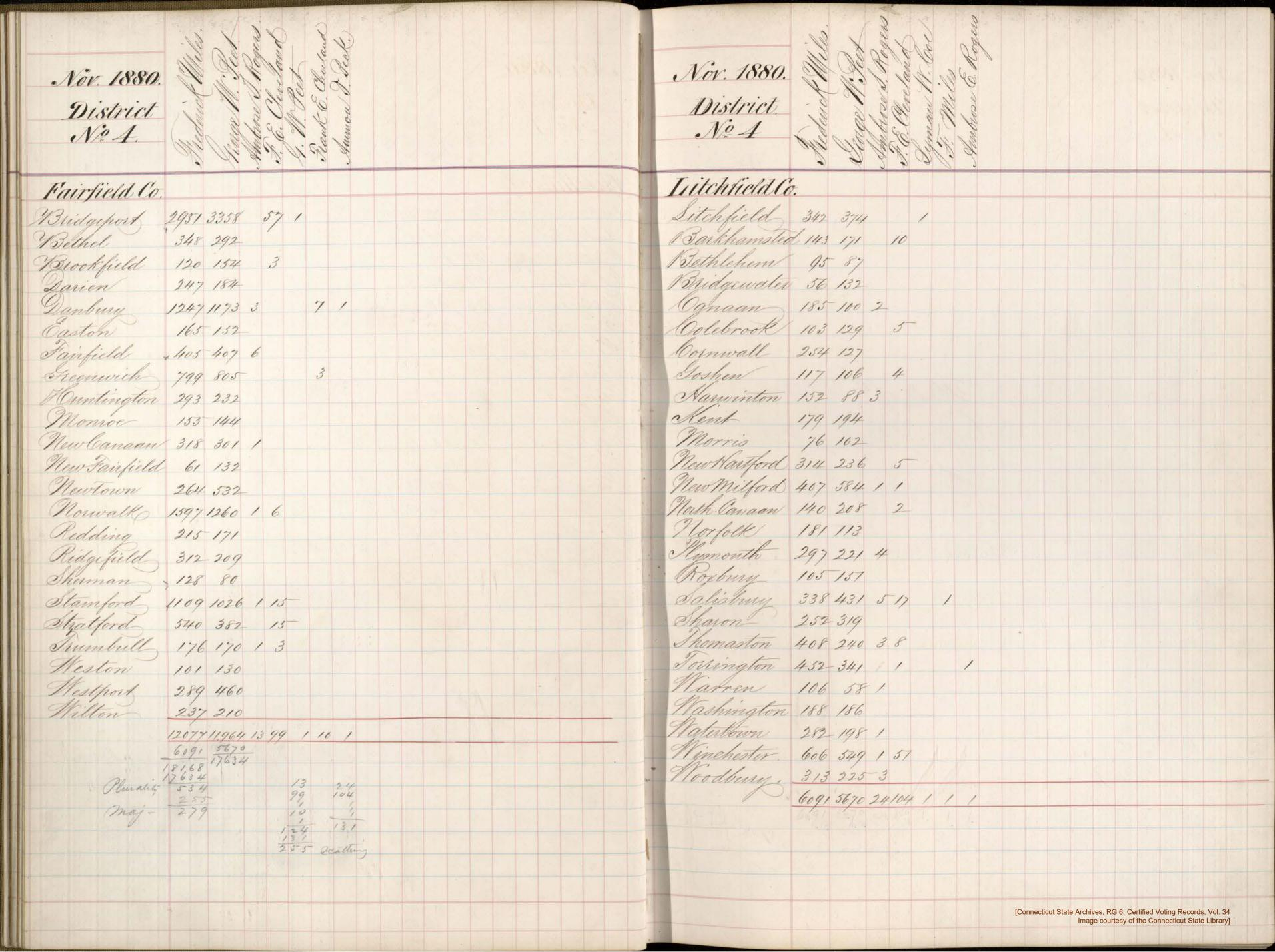
Office of Secretary of State

November 27th A.D. 1878: Leight Monis Secretary of State Edwin ABush Treasurer [Connecticut State Archives, RG 6, Certified Voting Records, Vol. 34 Image courtesy of the Connecticut State Library]





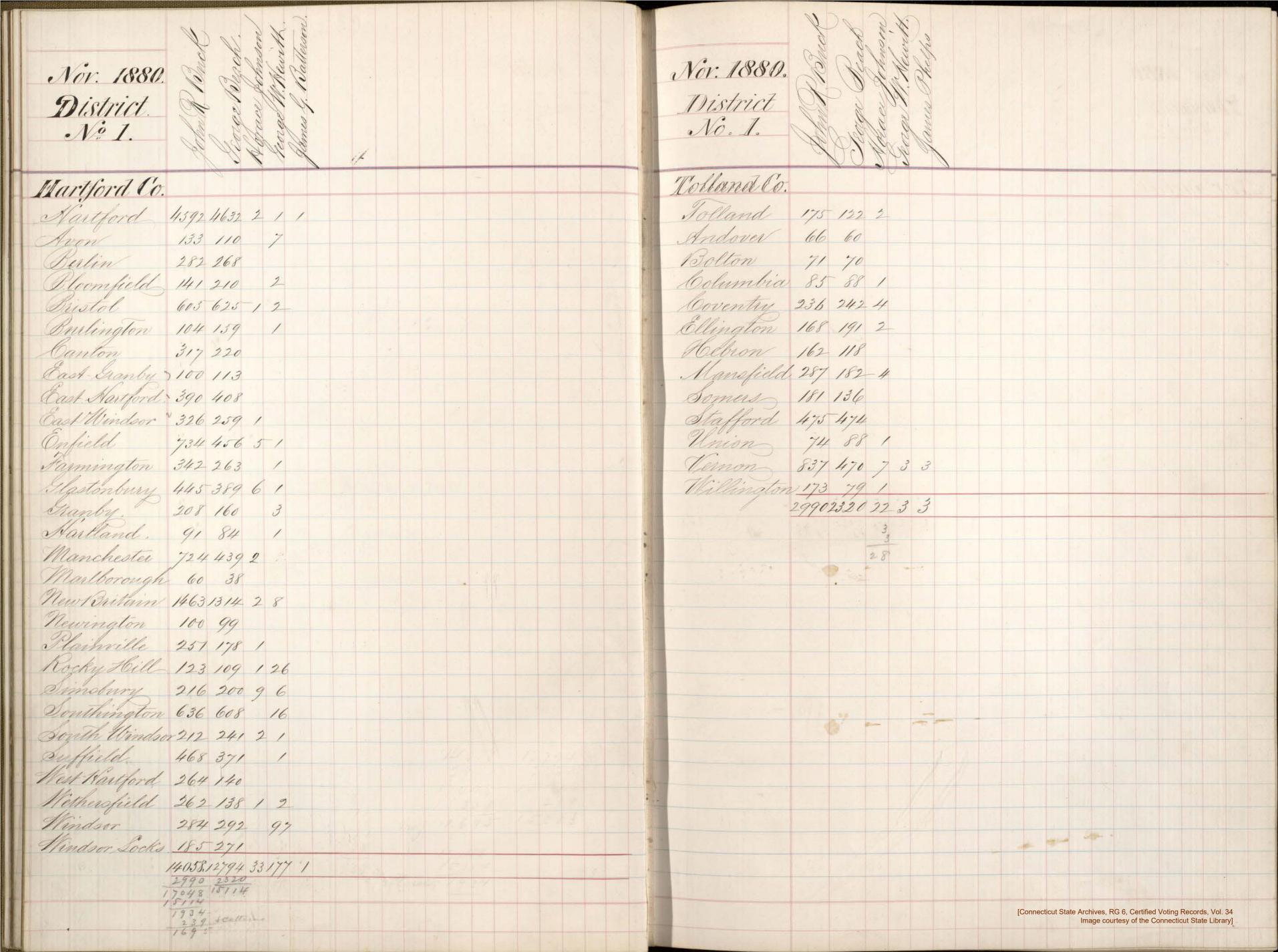






Thate of Connecticus
Office of Secretary of State.


Movember 17th 19 1880. David Tonance Secretary of State. Carmosty Boston Treasurer.

(Aguncy Aorand Comptroller. [Connecticut State Archives, RG 6, Certified Voting Records, Vol. 34 Image courtesy of the Connecticut State Library]





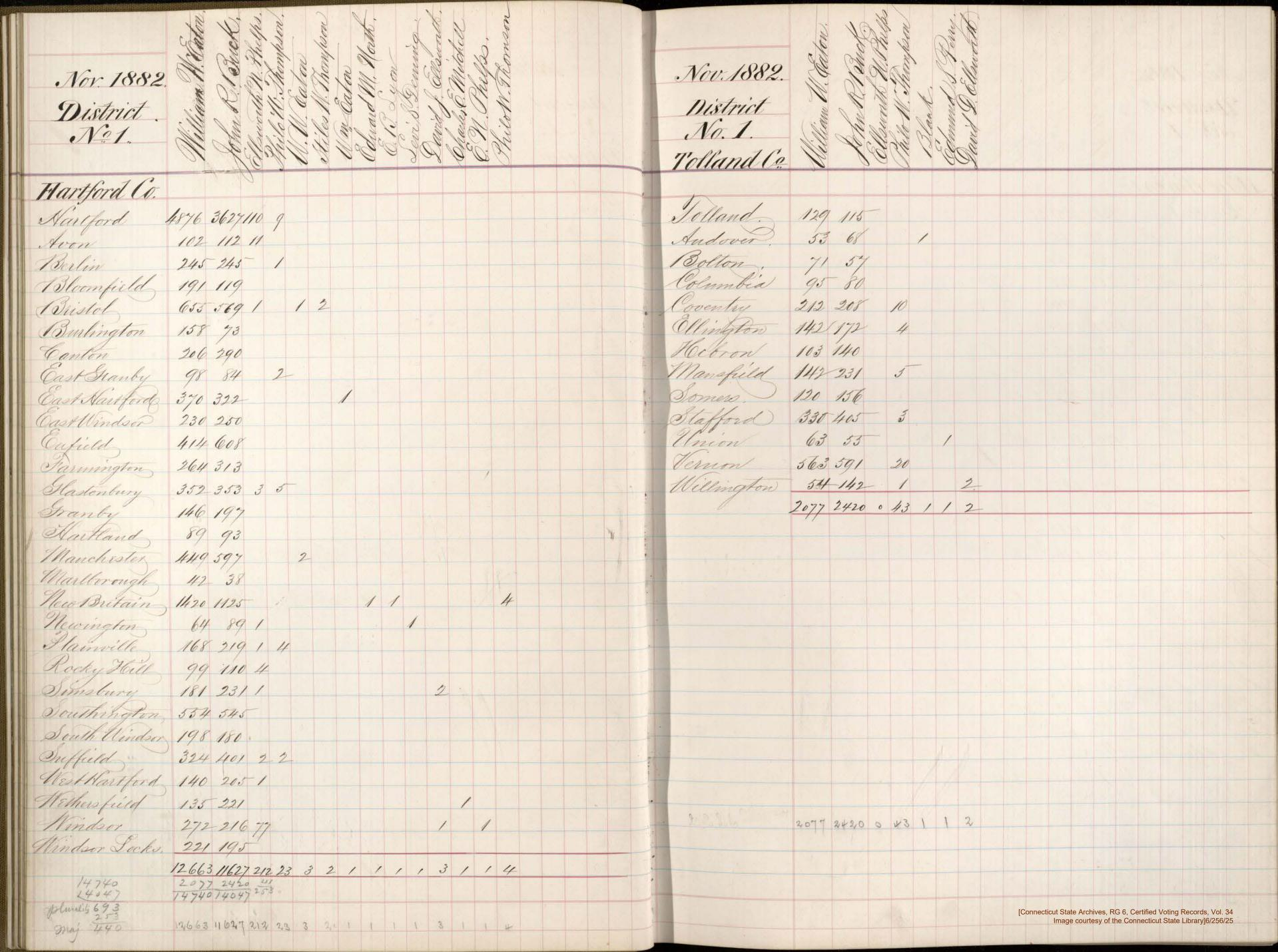




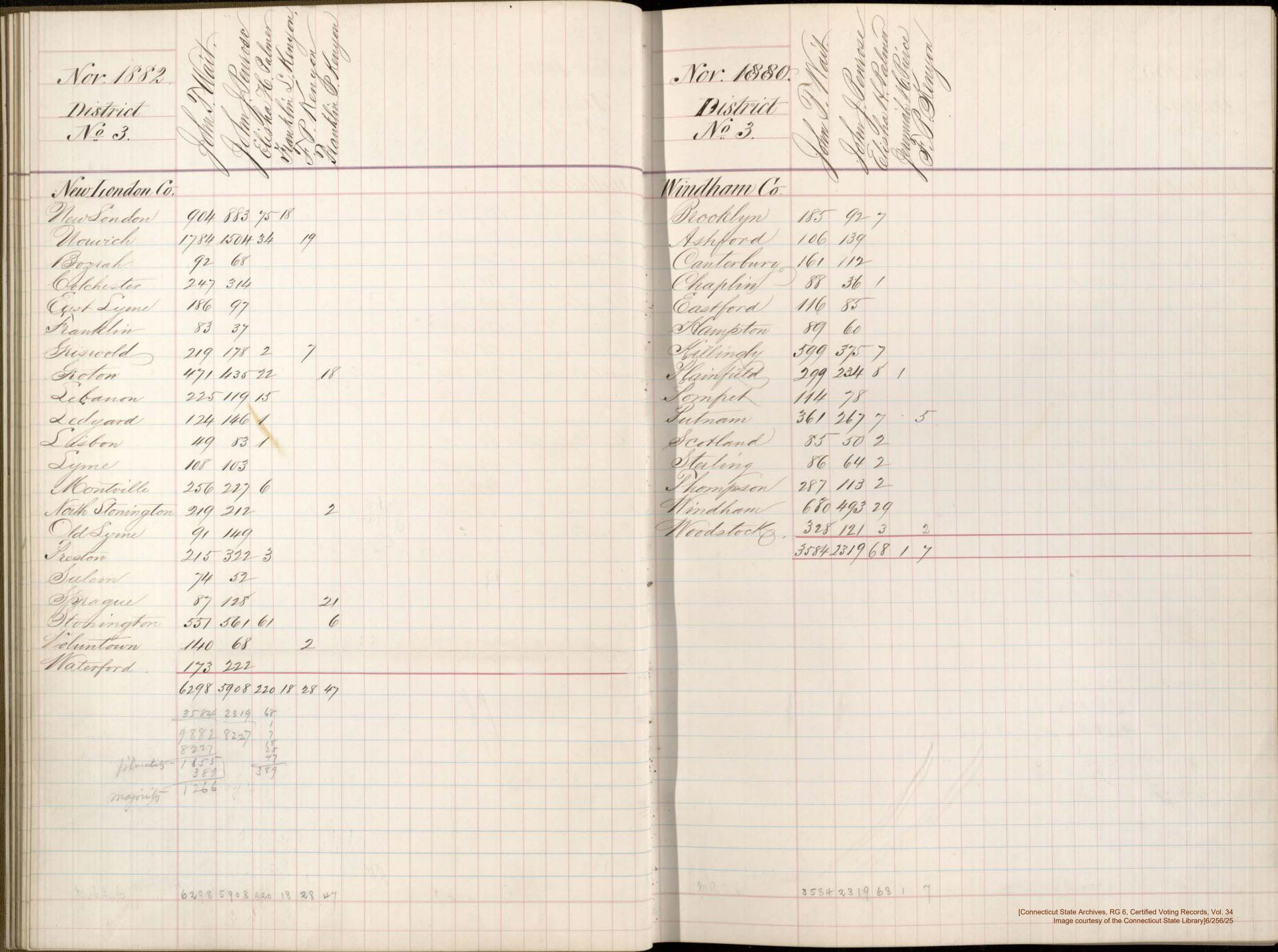
Thate of Connecticus
Office of Secretary of State.

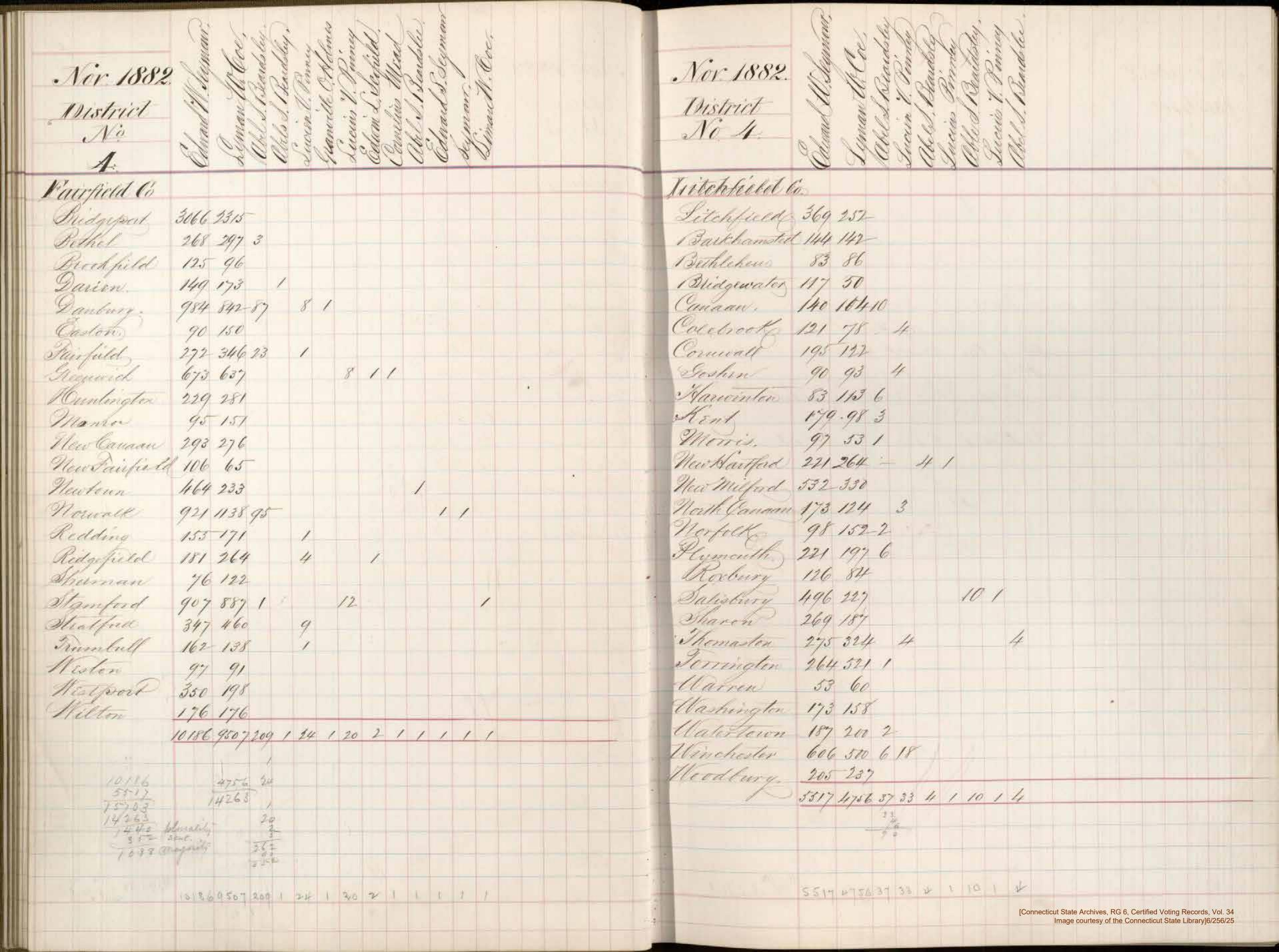
Movember 17th 19 1880. David Tonance Secretary of State. Carmosty Boston Treasurer.

(Aguncy Aorand Comptroller. [Connecticut State Archives, RG 6, Certified Voting Records, Vol. 34 Image courtesy of the Connecticut State Library]



| Change of Menon Sales in Sold of Sales in Sales in Sales in Sold of Sales in Sales i | Nov: 1880.  District.  No. 2.  Million Co.  10. 1111 200 Co.  |
|--|---|
| New Haven Co   | Middleser C2  |
| New Navn 7213 5331 53 7 4 2 2 2 2 27   | Middlelown 1187 896 54 12   |
| Bracon Falls, 21 66  | Haddam 281 207  |
| Bethany 99 41 2 1  | Chatham 209 191   |
| Branford 351 228 29  | Chester 100 183   |
| Cheshie 193 214  | Clinton 113 183   |
| Dorby 1087 1254 1 2  | Cromwell 158 184 1  |
| Cast Haven 111 97 1  | Durham 98 109   |
| Juilford 235 313 61  | East Naddam 211 325 2 23  |
| Camden 323 237 1 12  | Coses 220 264 2   |
| Madison 114 195 1  | Killingworth 107 64 11: All hield 61 109  |
| Meriden 1793 1620 49 11 55 1 1   | many and  |
| Middlebury 42 71   | Gel Daybrook 109 128<br>Portland 304 354 3  |
| Milford 415-345 6  | Fortland 304 354 3<br>Saybrook 94 206 2   |
| Plangaturet 397 383 293  | Westbrook 57 119  |
| Holh Barre 120 176 313   | 3309 3522 54 12 18 23 1 1   |
| Crange 300 321   |   |
| Oxford 133 102-1   |   |
| Frospect 36 63   |   |
| Seymour 198 278 7  |   |
| Southbury 156 135  |   |
| Hallingford 448 346 1  |   |
| Materbury 2056 1739 20   |   |
| Walcott 53 65  |   |
| Modbidge 43 82   |   |
| 1601614008551271282216227217115611121  |   |
| 127<br>127<br>19325-17530  |   |
| 12 17530   |   |
| 27 planetis 1295<br>442<br>13 ansi 1353  |   |
| 5 ang. 1333<br>16016 14008 55 127 178 2 2 16 2 27 2 17 1 1 56 1 1 1 2 1  | 3309352254 12 18 23 1 1   |
| 442  | [Connecticut State Archives, RG 6, Certified Voting Records, Vol. 34 Image courtesy of the Connecticut State Library]6/256/25 |





Acounter 27 to 182. Ac the undersigned having canvafeed the Returns of the Bresiding Officers of the Electors meetings in lowns compilizing the Several Congressional Districts of this Hete hereby declare the following named persons elected Members of the Mon M. M. Eaton, District Do 2. Hon Charles L. Mitchell District M. 3. Hon John I. Wait . District No. 4. Edward W. Seymour Thulock J. Batcheller Comphoden [Connecticut State Archives, RG 6, Certified Voting Records, Vol. 34 Image courtesy of the Connecticut State Library]6/256/25

| De la companya della companya della companya de la companya della | [Connecticut State Archives, RG 6, Certified Voting Records, Vol 34.] Image courtesy of the Connecticut State Library] |
|---|--|
| Nov 1884 3 6 3 1 3  | Nov. 1884 C. J. B. J.  |
|   |  |
| District 3 3 3 3  | District 3 3 8 3 5   |
| Mo. 1 & 33 2 2 2 3  | No. 1. 3 3 3 3 3 3 3 3 3 3 3 3 3 3 3 3 3 3   |
| 1 1 2 2 2 1   | My Boy B   |
| Hartford Oo   | Folland Co.  |
| Mariford 4571 5304 108 55   | Folland 134 122 1 7 1  |
| Avn 123 106 11 1  | Andorev 65 38 1  |
| Perlin 249 292 151  | Bolton 51 45 3   |
| Sloomfield 146 198 y  | Dolumbia 85 96 1   |
| Pristo 651 683 326  | Coventry 219 198 416   |
| - Furlington 101 144 1  | Ellington 165 147 3  |
| Cantin 307 244 3 2  | Stebron 178 99 4   |
| East Granby 81 109  | Mansfield 193 168 210  |
| East Hartford 448 439 11  | Corners 168 137 4  |
| Cast Winder 300 284 8   | Stafford 412424 25   |
| Enfectel 720 503 138  | Comion 67 43 3   |
| Farmington 346 324 5  | Clemon 749 587 527   |
| Hastonbury 402417 12  | Willington 153 54 3  |
| Granby 198 155 3 1  | 27442211 12104 1   |
| Hartans 105 85 11   | 27-14/x 2/2-6/2 12 10-7 /  |
| Manchester 680 453 931  |  |
| Marlborough 35 40 2   |  |
| New Britain 1500 1586 2245  |  |
| Mewington 107 81  |  |
| Hamille 239 194 8 24  |  |
| Josky Holl 110 118 1 3<br>Simsbary 272 218 3 6  |  |
| Southington 630 658 24 8  |  |
| South Minder 194213 8   |  |
| Suffuer 408333 4  |  |
|   |  |
| Methersfield 233 132 12<br>Methersfield 252 140 14  |  |
| Window 314322 313 1   |  |
| Minder 317322 213 1 - Minder Locke 160 295 1 2-   |  |
| 1384514074225303  |  |
| 16589 1285237 40  |  |
|   |  |
|   |  |

|  | The state of the s | [Connecticut State Archives, RG 6, Certified Voting Records, Vol 34.] Image courtesy of the Connecticut State Library] |
|--|--|--|
| Nov 1884 1 36 6 1 1 1 1                    | Acres 1884 Dillies   |  |
|  | District   |  |
| Destrict 3 33 33 3                         | 104 05 116 100   |  |
| 1102 3 3 3 3 3 3 3 3 3 3 3 3 3 3 3 3 3 3 3 | 1002   |  |
| New Hoaven & KRIGH                         | Middleser 3 88   |  |
| Dounty.                                    | County.  |  |
| New Hayen 8873 6357149 73 1 2              | doiddletown 1246 1089 7274   |  |
| Peacon Falls 18 62-30                      | Haddam 283 251 4 4   |  |
| Bethany 108 39 9 1                         | Phytham 206 190 743  |  |
| Quanford 409 333 14 3                      | Chester 88 198 2 6   |  |
| Cheshin 226 214 25                         | Olinton 144 205 2 4  |  |
| Derby 13861480 13 15                       | Gromerzell 151 213 3   |  |
| Lan Haven 115 103 2 1                      | Dyrham 100 112 2   |  |
| Juilford 271 341 133                       | Shot Haddam/ 249 357 23 74   |  |
|  | Idsect 241298 10   |  |
| Madison 142-225 6                          | A Cillingworth 108 69  |  |
| Mornday 1968 1972 14550 1                  | middle feeld 63 115 1 22   |  |
| Mondeleburg 41 79 17                       | Old Saybum 112 105 2   |  |
| Moulford 459 380 2-16                      | Voltand 27537217   |  |
| Naugatuck 434367 160 4                     | Saybrook) 16 229 3 7   |  |
| Morth Manford 98 122- 1                    | West hood 86 124 1 13  |  |
| March Haven 131 192 29                     | 34383977118212   |  |
| Mange 322 381 6 7                          |  |  |
| Gford 124 111 1<br>Georgeel 44 65 5        |  |  |
|  |  |  |
| Degander 223360 24                         |  |  |
| Southbury 142 160 7                        |  |  |
| Malling for 615 449 413                    |  |  |
| Matichung 2546 2286 52-16                  |  |  |
| Webertt 53 70                              |  |  |
| Medberdge 63 115                           |  |  |
| 19757 16596 600340 1 2-1                   |  |  |
| Little 18 0 17 3 7 1 2 17 2                |  | المراقا الأنفاط الماليان المالية       |
|  |  |  |
|  |  |  |
|  |  |  |
|  |  |  |
|  |  |  |
|  |  |  |

[Connecticut State Archives, RG 6, Certified Voting Records, Vol 34.] Image courtesy of the Connecticut State Library] Nov. 1884 District District Aro. 3 New London Sounty Oventy/ Thew Loondon 949 1101 39 102-1 201 127 1 8 Mouvich 2214 141442 83 112 169 1 4 anterbury 145 132 2 Colchester 311 243 81 40 3 Bast Lyme 185 146 Castford 100 88 8 Franklin 82 54 Nampton 102 62 1 Drisword 278 160 30 5 Killingly 698 383 16 14 Groton Claimfield 427252 553 564 25 48 Solbanon 264 116 1 12 175 76 26 Loedyard 150 116 2 Sylnam 487 296 715 Lisbon Scytland 83 52 4 3 60 78 1 Sterling 100 98 3 8 Lagre 125 104 10 Montville 269 242 8 4 Shompson 343 144 1 14 north Stonington 264 166 6 Windham 788 602 1 34 Woodstock 359 165 15 Ola Lyone 119 146 Preston 281 315 3 4 4131268639143 Salem 66 54 Sprague 135 98 37 Storington 403 680 650 Voluntoun 139 56 17 1 Haterford. 204 286 17 7469 6572216378 11700 9258 255 521

| Less for months of the second  | [Connecticut State Archives, RG 6, Certified Voting Records, Vol 34.] Image courtesy of the Connecticut State Library] |
|--|--|
| Nov 1884 8 11 11 11 11 11 11 11 11 11 11 11 11 1   | Mov. 1884.   |
| Mistrice & State of S | District 3 3 8 3 8 3 8   |
| Mr H.  | North & Barrell  |
| Fairfield & State of the State  | Titeblical & Salar A   |
| County   | Lounty.  |
| Bridge port 3745 3306 56 52 1 1  | Litehfuen 409 306 9  |
| Farificial 401 403 20  | Parkhamsteer 138 160 11 2  |
| Pethel 302 381 7 6   | Gethlehem 70 102   |
| Prookfield 140 119   | Fridgewater 122 41 2   |
| Danbuy 1456 1348 56 82   | Canaan 155 118 11  |
| Darien 200218 1  | Polebrook) 113 106 6   |
| Eastm 120 134 3  | Coenwale 221 125 12  |
| Greenwich 808 804 12-3   | Hoshen 111 92 1 8  |
| Huntington 301 364 1 13  | Harwinton 47 138 15  |
| Monde 116 150 10   | Kent 195 144 6   |
| New Canaan 262310 214  | Mours . 86 64 4<br>New Haufon 234329 16  |
| New Fairfield 106 79 2   | New Milford 581 392 10   |
|  | North Canaen 214 120 28  |
| Rowalk 1319 1603 29 144 1  | norfolk 113 187 13   |
| Reading 139 184 2-<br>Ridgefried 199 310 11  | Bymouth 235 230 11 7   |
| Andgefied 199310 1 1<br>Sheiman 78 112 4   | Rosbury 126 116 1  |
| Stanford 11741190 922  | Salesbury 491 295 3 1  |
| Stratzora 451540 2 6   | Sharon 327227  |
| Frumbull 179 158 17  | Thomaster 239 432-15-18  |
| Weston 110 95 1  | Forington 283 635 4 2  |
| West-port 437273 9 4 2   | Marien 47 88 1   |
| Willow 198210 5  | Mashington 214 184 6   |
|  | : Matertown 185 346 3  |
| 12789125B 190 400 1 1 2<br>57 37 5790 108 202<br>185 21 18373298 602   | Winchester 573 635 65 25   |
|  | : Woodbury. 175 242-426  |
|  | 57375790 108 202 7 2<br>81,000 518,000 7 2   |
|  |  |
|  |  |
|  |  |
|  |  |
|  |  |
|  |  |

[Connecticut State Archives, RG 6, Certified Voting Records, Vol 34.] We the undersigned having canvaised the Returne of the presiding officers of the Clective meetings in Nowns Districted of This State hereby declaw the following hamed person Selected months " 2 Scharles I. Mochece" " 3 John J. Wait " 4 Edward It. Seymour. Develop Secretary of State
Alfred Repodrich Treasurer

AMUKANOW Comptroller

| Marshiet John John John John John John John John    | Mov 1886  District  No. 1.  |
|---|---|
| Martford Oo.  | Tolland Co.   |
| Nactford 41844495720115                             | Folland 114 142 8   |
| Avon 108 111 8 7                                    | Andover 55 58 5   |
| Berlin 214 268 232                                  | Bolton 51 67 6  |
| Bloomfield 138 187 16 1                             | Columbia 80 83 3  |
| Bristol 628 667 158                                 | Coventry 180 202 30   |
| Burlington 92 141 4                                 | Ellington 115 161 1 12  |
| Canton 273 241 14                                   | Nebron 143 99 9   |
| East Granby 82 95 1                                 | Mansfield 197 123 29  |
| Cast Harrford 375 379 15 2                          | · Somers 152 113 4  |
| East Mindsor 252 279 18 10                          | Stafford 301 368 55   |
| Infield 609 455 158                                 | Union 38 47 9   |
| Jamington 347 311 17 3                              | Vernon 676 517 97 81  |
| Glastonbury 387 398 422                             | Willington 116 59 10  |
| Granby 197 150 2                                    | 2240203998261   |
| Hartland 78 74 2                                    |   |
| Manchester 546 479 29 68 1                          |   |
| Marlborough 41 37 2                                 |   |
| Mew Butain 1217 16.88 5700                          |   |
| Everyton 98 88 5                                    |   |
| Hainville 210 199 31                                |   |
| Rocky Hill 93 139 15                                |   |
| Dimsbury 215 186 226                                |   |
| Southington 541 536 7953                            |   |
| South Mendsor 162-187 12<br>Suffield 352-255 22     |   |
| Mest Hartford 215 - 82 4                            |   |
| Wethershield 2115 11C 12                            |   |
| Windler 277 332 720                                 |   |
| Methersfield 215 719 3<br>Mindsor Locks 162 281 211 |   |
| 12308 12859280727 4 2 1 1                           |   |
|   | [Connecticut State Archives, RG 6, Certified Voting Records, Vol 34.] |
|   | Image courtesy of the Connecticut State Library]                      |
|   |   |