Votes of 1 2 3 4 5 1 7 8 9 10	12 13. 14 15 11 17 18 19 20 21 22 23. 24 25. 26 27 29 29 Connecticut State Archives, RG 6, Certified Voting R Image courtesy of the Connecticut	
the Electors for	2 2 2 2 2 2 2 2 2 2 2 2 2 2 2 2 2 2 2	
Representatives in the	1 1 1 1 2 1 1 1 1 1 1 1 1 1 1 1 1 1 1 1	
United States	Somothy Pm Seth O Staple Sharles Denis Thomas Sulid Thomas Sulid Thomas Sulid Thomas Sulid Thomas Sulid Thomas Sulid Shange Hount Shange Hount Town Sulide Town Stading	
as returned to the Secretary & The Secretary	The state of the s	
Office April 1821 - 20 5 5 5 5 5 5	Sennal Sommer Standing of Sommer Standing of Sommer	
	2 2 2	
Country of	3.53.53	
Country of Hartford_		
Hartford 160 166 162 166 162 160 154 2 4 8	5 2 1 1 1 1 1 1 1 1 5	
Berlin ho ho ho ho ho 39 13 1	1 53 53	
Burlington 44 45 43 45 44 42 40 3		
Canton 20 20 20 20 20 14 3 16	15 1 14 1 12 15 14	
East Hartford . 15 15 15 15 15 57 7	4 3	
East Windsor . 88 88 88 88 87 88 87 23		
Enfield 9 9 6 8 6 7 9 12 3 1		
Farmington . 12 12 13 13 13 8 10 12 6	14 13 14 2	
Glastenbury . 97. 99 99 99 99 99 96 5 3 Granby 32 38 37 38 36 35 30 7 10	1 2 3 3 3 3 3 3 3 3 3 3 3 3 3 3 3 3 3 3	
Hartland 11 11 11 11 11 11 6 3	1 2 2 1 2 2 2 2 2 2 2 2 2 2 2 2 2 2 2 2	
Marlborough 14 14 14 58 14 14 14. 44	44 44 44	
Demsbury 24 60 61 12 62 62 55 1 46	20 120 Car	
Southington . 35 34 35 32 32 29 18 16	2 20 20 20 20 20 20 20 20 20 20 20 20 20	
Suffield 85 81 81 82 82 82 73. 3 4 Wethersfield 55 55 55 55 55 45	16 16 26 26 16	
Windsor 54 54 56 56 55 54 28 5 15 2	10 10 10 10 10 10 10 10 10 10 10 10 10 1	
916 962 957 1009 889 939 818 119 73 93	95 33 131 120 12 1 2 6 19 33 1 3 1 2 1 53 114	
916 9 2 957 1000 889 939 818 119 -73 93	95 33 131 120 12 1 2 6 19 33 1 3 1 2 1 53 114	
	2. 2. 2. 2. 2. 2. 2. 2. 2. 2. 2. 2. 2. 2	

District No. 3. New Trendon County.	Mona M. Waler	Globa A. Halmer	W. Waller	Maller	Houng & Jahner			District No.3. Windham County	John M. Mait	Monge Will Haller			
New London 912	1062	38	1000	Serve A	Next 1			Brooklyn	207	138	we die	San	
Nowich 1975		14/	, ,	1				Ashfold	175		1000		
Bozrah 117	103					The same	THE STATE OF THE S	Canterbury	149		199 198		
	353			Tak!	10			Chaplin	80	56 1	his last	DATE OF THE PERSON OF THE PERS	
	191			ide				Cartford	135	-112	KORHK		
Franklyn 109	73		*	138	and in	Maria		Manufatoro	110	73	KUNK		
	198	4		X X	200	The last		Killingly		4041	777 770	- Vanalasti :	
Groton 573	513	6		108	106	1000		Plainfield	378	283 1			
	143		The	3				Pompet	183	82			Alex
Sedyard 163	133	1		Mil	111/1		Mary 1	Patnano	467	217 20	TAX COM		
Lisbon 76	77	1 30		818	1			Scotland	87	74 1	- Marian D		
Lyme 161	101		15	130	1000			Sterling	99	125	NAL-ING		
Montville 250	224	12		THE	10			Thompson		1321			
North florington 256	157	4		1150	1000	Nu		Voluntown	169	62			
Old Lyne 127	151				18/11:	1	day	Windham)	343	23570		11/2 // // //	
Sustan 240	330	1	T Val	2141	well !			Woodstock.	405	169 11			
Salem 65	83	2			63			27.00	4255	2269 53 571	June 1916		
1011	185			i vajo	130				4200	570	(Asserted	The second secon	
	594	12	100	A STATE OF	No light	148	7	Min Gunden County	No.		1		
Materford. 222	260			11				Intali,	11283	9535175			
7028	6693	119 1	1	1 3	1								
- Charles and the Con-	22	9	1	1 8				9999					
	22.							- Landing and the	1748				
								1 4 4 4 4 4 4 4 4 4 4 4 4 4 4 4 4 4 4 4	123				
	220		1		12 1		-		1		N.		
											7		

"District No.4.		District No.4 9 3
Fairfield		Litchfield & Bally Ball
County -		
County 3 3 3 is		County. 1 1 1 1 1 1 1 1 1 1 1 1 1 1 1 1 1 1 1
12 6 2 2 2 2 2 2 2 2 2 2 2 2 2 2 2 2 2 2		1 1 1 1 1 1 1 1 1 1 1 1 1 1 1 1 1 1 1
Pridgeport 3053 2474		Gt. hield 357 294 3
Harbury 966 955		Barkhamsted 183 136
: Bethel 282 281 1		Bethlehen 100 81
Brookfield 147 105		Bridgewater 138 38
Danien 172 223		Canaan 194 87 19
Caston 16/ 132		Colebrook 145 109
Fairfield 350 366 3		homwall 226 138
Greenwich yy1 709	The state of the state of	Goshin 115 115
Huntington 229 263		Harvinton 90 156 2
Monroe 145 121		Next 185 134
New Canaan 321 304 1		Monis 95 69
New Fairfield 136 46		New Hartford 239 311
New town. 475 249		New Milford 531 377
Nowalk 12571358	2	Josh Canaan 235 122 2
Redding 179 178		Norfolk 130 175
Ridgefield 215 270		Phymonth 198 242 10
Sherman 115 81		Roshung 143 94
Stamford 963 998		Salisbury 326 303 6
Stratford 389 468		Sharon 371 214
Trumbull 167 167		Thomaston 198 282 9
Weston 142 70		Townston 361 399
Nestport 432 259		Marrien 57 71
Willow, 219 240 2		Hashington 206 165
11286111317 7	2	Watertown 164 237 2 Winchester 511 541 7 1 1
Litelfield County. 5947 5184 67		Woodbury. 227 294 7
1723315501 74		5947 5184 67 1 1
1,732		

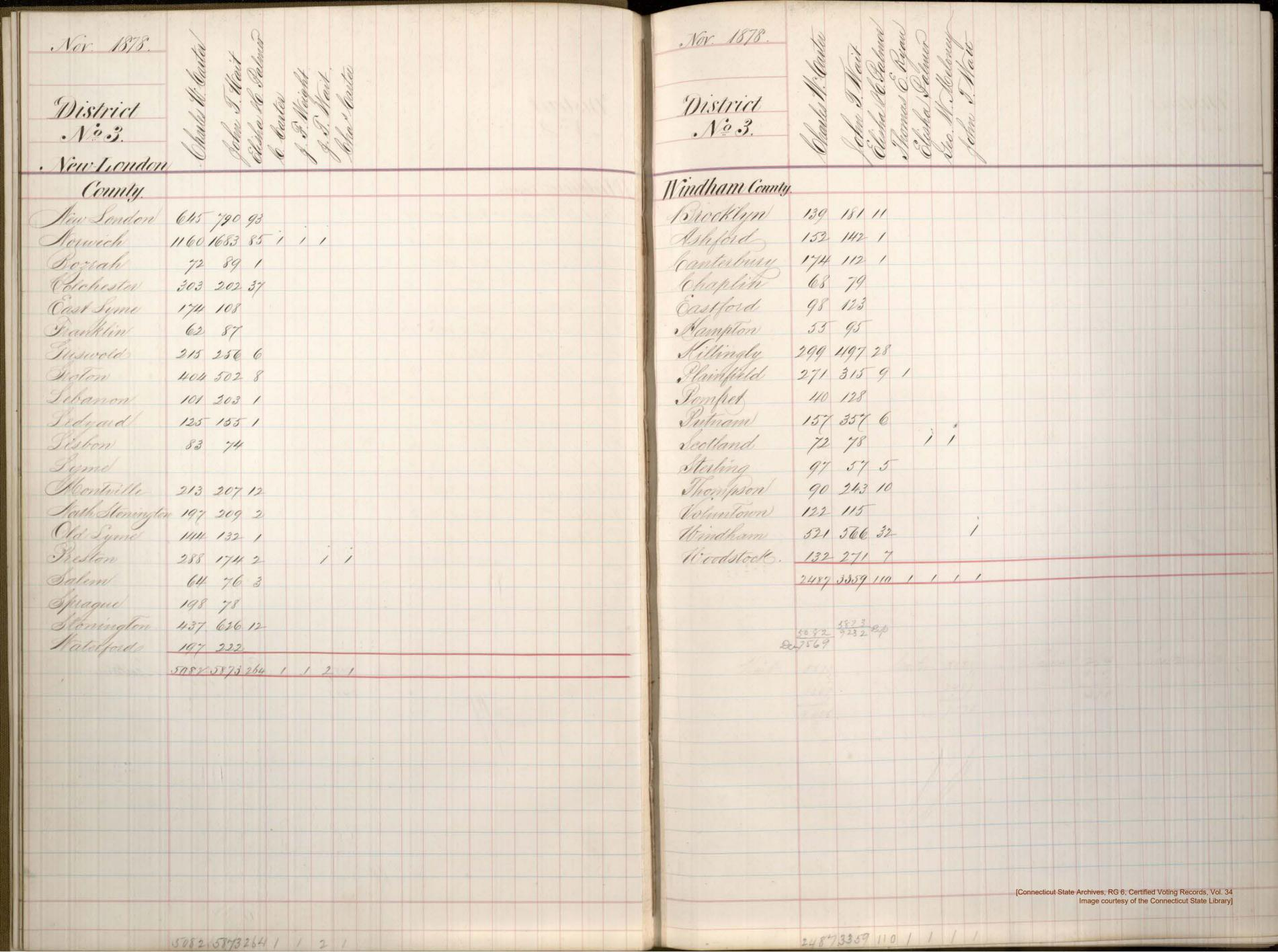
Male of Connecticut Office of Secretary of Mate. Miramber 22; All 1176. Mayen No Souge Secretary of State,

I'm Elfafformed Greasurer

Alfred Tolordrich Comptreller [Connecticut State Archives, RG 6, Certified Voting Records, Vol. 33 Image courtesy of the Connecticut State Library]

Construct of Banders o	District Oistrict No. 1. One of Control On
Hartford County.	T'olland County.
Hartford 3274 3843 385 7 1 2 1 1	Folland: 153 125
Avon 100 119	Andover 57 70 1
Berlin 235 239 2 14	13 olton 73 61 3
13 boomfield 198 121 1 3	Columbia 83 73 44
13 listol 496 466 29 5	Coventry 237 189 7
Builington 128 78	Ellington 207 138 3
Canton 178 313	Hebron 116 131
Cast Granby 113 68	Mansfield 157 236
Cast Martford 307 344 1 11 11	Somers 123 158
Cast Windsor 244 277 2 2	Stafford 389 381 2
Enfield 293 607 45 4	Union 87 63 2 1
Farmington 244 292	Vernon 381 651 11
- Hastohbury 316 385 12 19	Willington 53 140 5 1
Franky 169 209	2116 2416 1 35 4 3 1
Martland 58 68 . 12	9.780 11.765
Manchester 378 580 3 9 ;	
Marthorough 54 50	
New 1 Fritain 1116 1202 2 27	
Howington 111 55	12765 9780
Halinville 114 187 4 ; 48	
Simboling 200 212 13	141878p 2287
Southington 295 515 155	
South Windsor 169 196 1	10.62
Suffield 340 4222	
Most Hailford 83 194	
Wethersfield 119 241 i	
Mindsor 154 223 222 Mindsor Socks 173 141	
97811176546357 1 3 1 1478 3 1 1 1 148	
	[Connecticut State Archives, RG 6, Certified Voting Records, Vol. 34 Image courtesy of the Connecticut State Library]
978017654635713114783111148	21/624/6/30/13/13/8

Nov 1878. B. Malling Sand Sand Sand Sand Sand Sand Sand Sand	Nov. 1878. District No 2.
Nin Haven Gunty	. Middlesex County
New Hiren 5869 3696 39 1 4	Widdletown \$60 1023 18
Deacon Falls 38 42 1	Haddam 264 173 1
Buthany 79 15 9	Chatham 201 165
I Wanford 413 192 4.	Chester 88 145 5
Cheshine 226 220 15	Schielen 131 164 5
Derly 948 835 11 East Haven 303 309 5	Cronwell, 159 192 1
	Ducham 131 117
Quitford 233 266 16	Cast Haddon: 268 292 7
Handen 287 132 6	Carel 221 172-15
Madrion 135 215 1	Killingworth 91 114
Middlebury 35 76 2	Petraldlefield 68 99 11 Old Saybrock; 122 132 2
Milford 408 297 11	Portland 258 293 3
Pranzativet 1116 263.23	Sautrock 104 179 3
Hall Worled 87 126 1	Westbrook 87 93
Math Naven 101 128 23	31153 3283 71
Clange 278 320	
Oxford 122 101 7	
Leospect 47 72	
Degerrant 183 25H 2	
Doublebury 182 134 5	
Mallengford 395 263 3	(34) 4219 ap
Materbury 1423 1307 5 Malcott 54 46	a. Ferro
Trocollidge . 110 104	
15451 Ingulizza 1 4 1 1 3	
	[Connecticut State Archives, RG 6, Certified Voting Records, Vol. 34 Image courtesy of the Connecticut State Library]
13457 10946 224 1 4 1 1 3	3053 8413 41

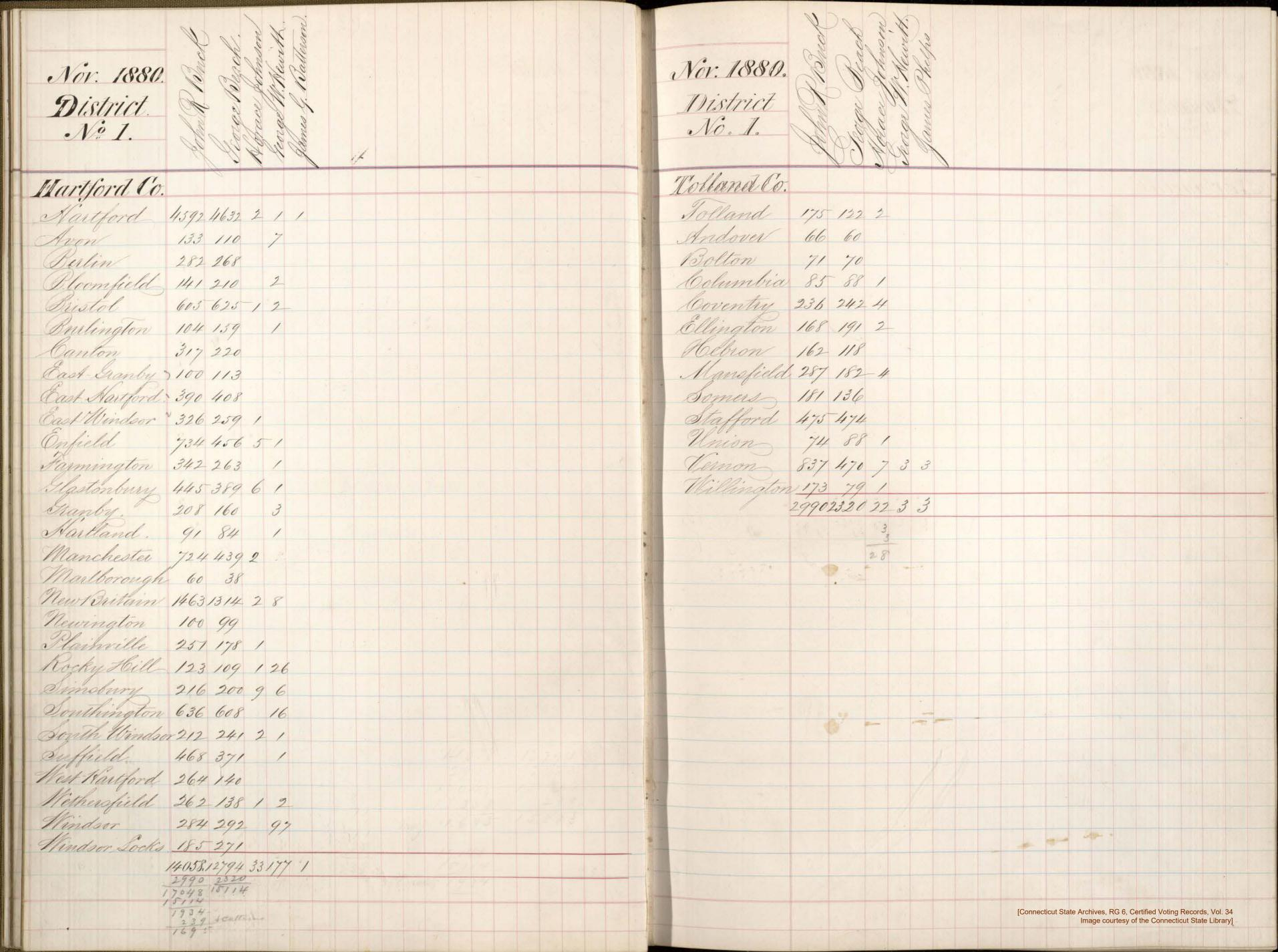


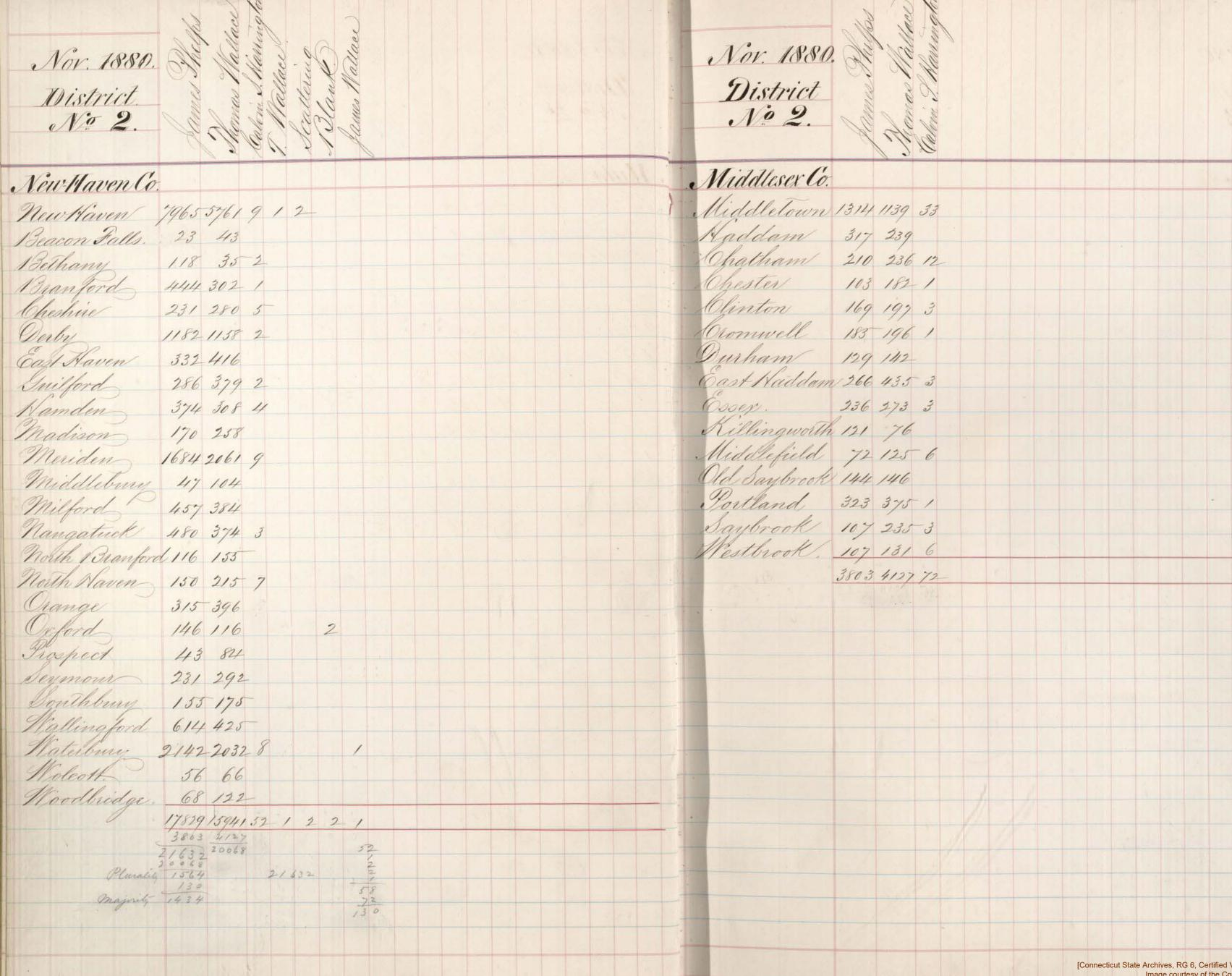
Man 1878 M. J.	Nov. 1878. 19 3 3 3 3 3 3 3 3 3 3 3 3 3 3 3 3 3 3
Nov. 1878.	The state of the s
District 1 1 2 1 2 2 2 2 2 2 2 2 2 2 2 2 2 2 2	District 1 3 3 3 3 3 3 3 3 3 3 3 3 3 3 3 3 3 3
No4. 1 3 3 5 6 6 3 8 8 8 8 8 8 8 8 8 8 8 8 8 8 8 8 8	No.4. In his
	Litablield C
Pairfield County .	Litchfield County.
Danbury 604 900 211 51	Sitchfield, 279 335 2 1
	Barkhamsted 171 108 41 1
1 Sethel 254 263 2 1	Bethlehem 88 80
13100Kfield 117 128 4	Bridgewater 119 37
Darien 184 173	Canaan 143 131 6 3
Caston 131 142 2 2	Colebrook 119 6724
Pairfield 262 371 Greenwich 535 693 49	Cornwall 179 193 2 Soshin 102 106 6 1
Reenwich 535 693 49 Montington 196 247 18	Marwinton 83 144 2 2
Montoe 140 160 1	Kent 163 119
New Caneau 272 284 1	Morris 95 81
New Fairfield 104 39 11	New Hartford 157 281 31 2
Newtown 365 176	New Milford 510 341 2 3 1
Morwalk 816 1026226 3 3 1 1	North Canaan 241 95 5 1
Redding 159 189 4	Morfolk 97 167 2
Ridgefield 176 241 14	Flymonth 164 238 3 11
Sherman 69 141	Roxburg 130 95 1
Stamford 737 869 107 2 1 2 2	Salisburg 441 301 6 20 1
Stratford 259 420 85	Sharon 295 210
Trumbull 161 142 14	Thomaston 125 283 78 14
Weston 102 88	Torington 330 402 4 2
Mestport 263 286 4 5 1 4 1	Maken 81 73 3
Willon, 196 213 6	Washington 174 152
7883 9138 1431 7 1 11 1 7 6 1 6 1 2 2 1	Waletown 171 206 3
	Winchester 391 445 187 9
	Modbury 181 279 5
	5029496939265 120 1 1 4 2 2
	2883 9138 Dury 291 2 141 07 Pap
	[Connecticut State Archives, RG 6, Certified Voting Records, Vol. 34 Image courtesy of the Connecticut State Library]
4883 91381431 7 1 1 11 1 7 6 1 6 1 2 2 1	5029 4469 302 65 1 20 1 1 4 2 2

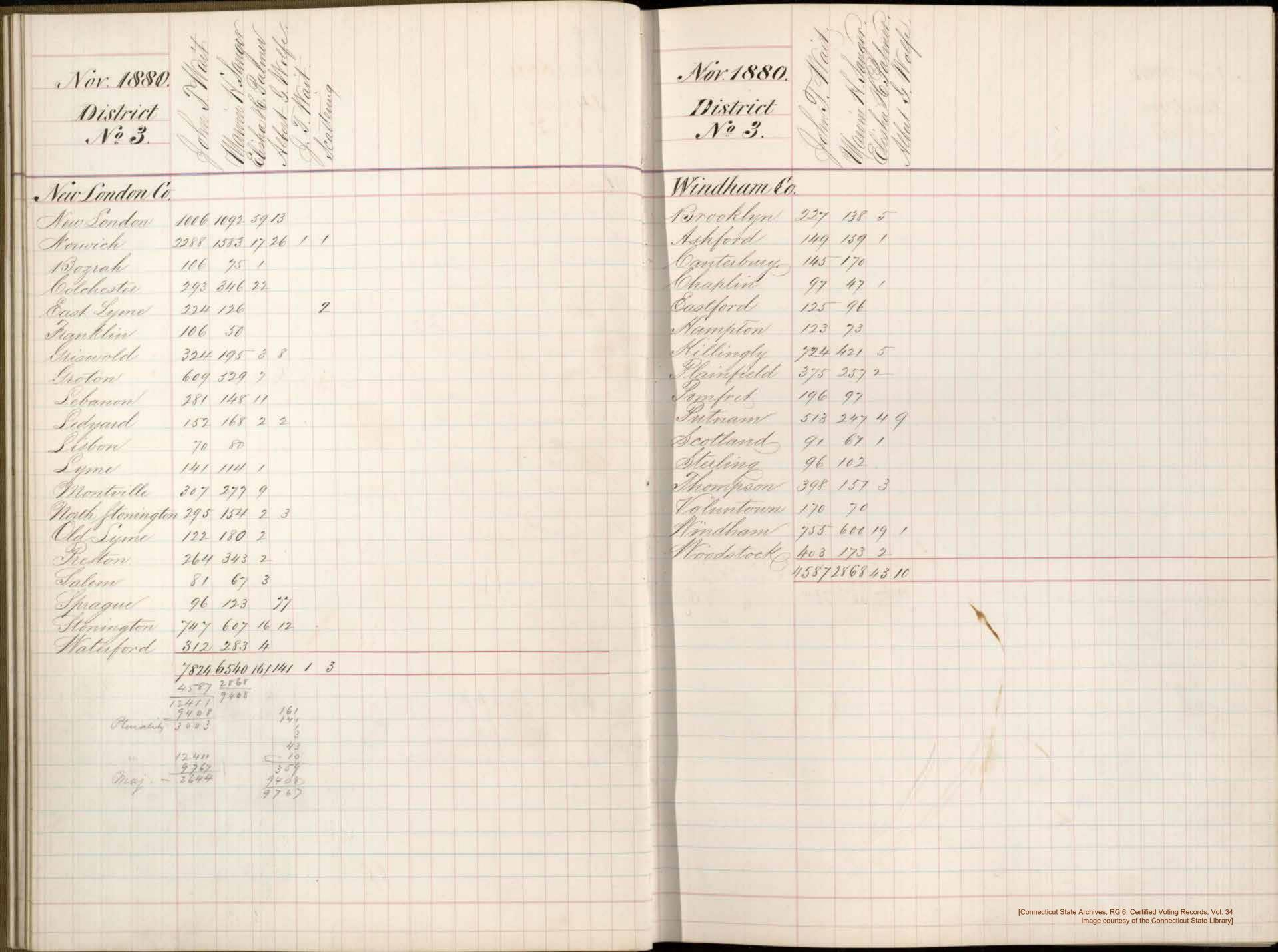
Thate of Connecticut

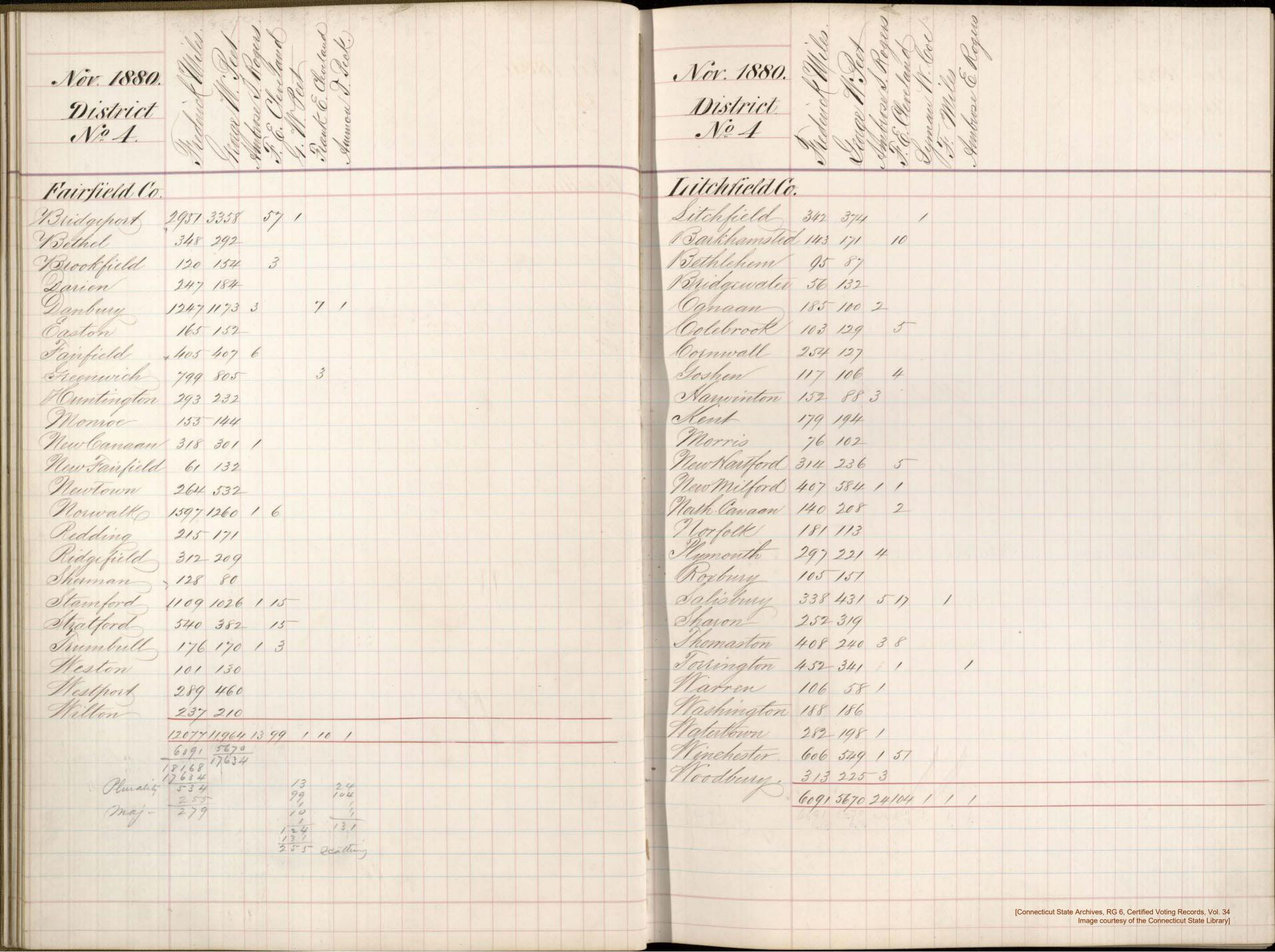
Office of Secretary of State

November 27th A.D. 1878: Leight Monis Secretary of State Edwin ABush Treasurer [Connecticut State Archives, RG 6, Certified Voting Records, Vol. 34 Image courtesy of the Connecticut State Library]





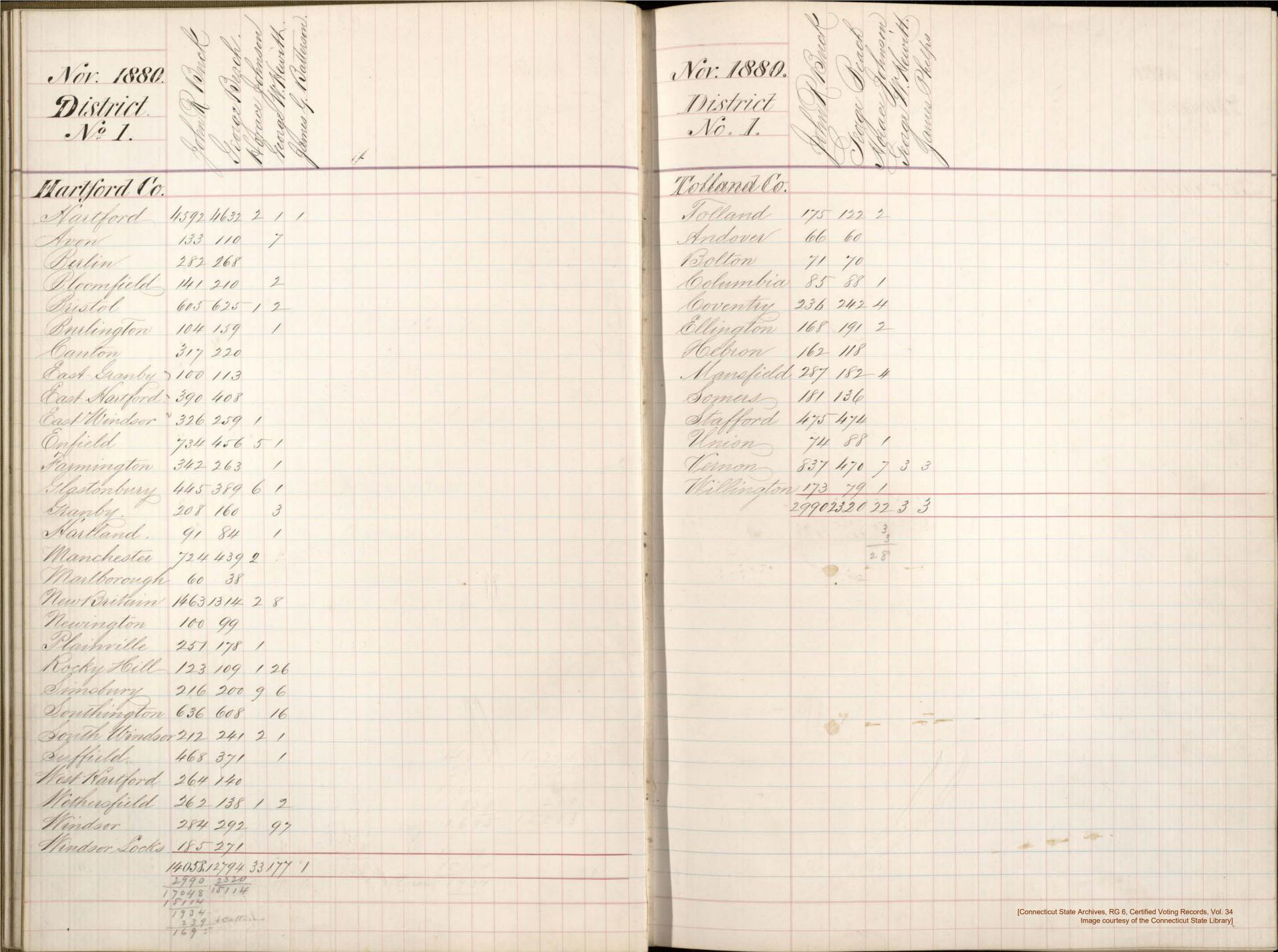






Thate of Connecticus
Office of Secretary of State.


Movember 17th 19 1880. David Tonance Secretary of State. Carmosty Boston Treasurer.

(Aguncy Aorand Comptroller. [Connecticut State Archives, RG 6, Certified Voting Records, Vol. 34 Image courtesy of the Connecticut State Library]





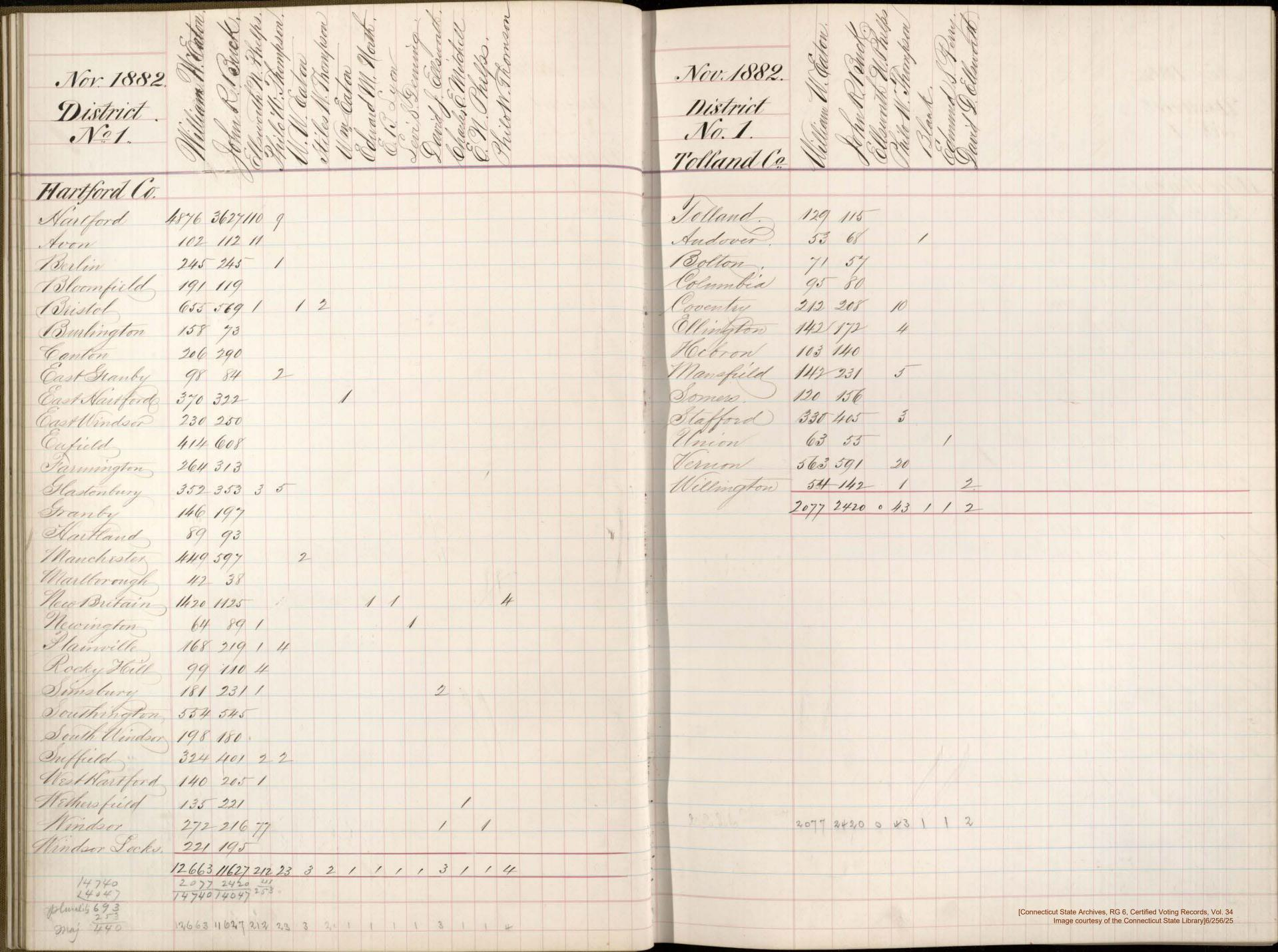




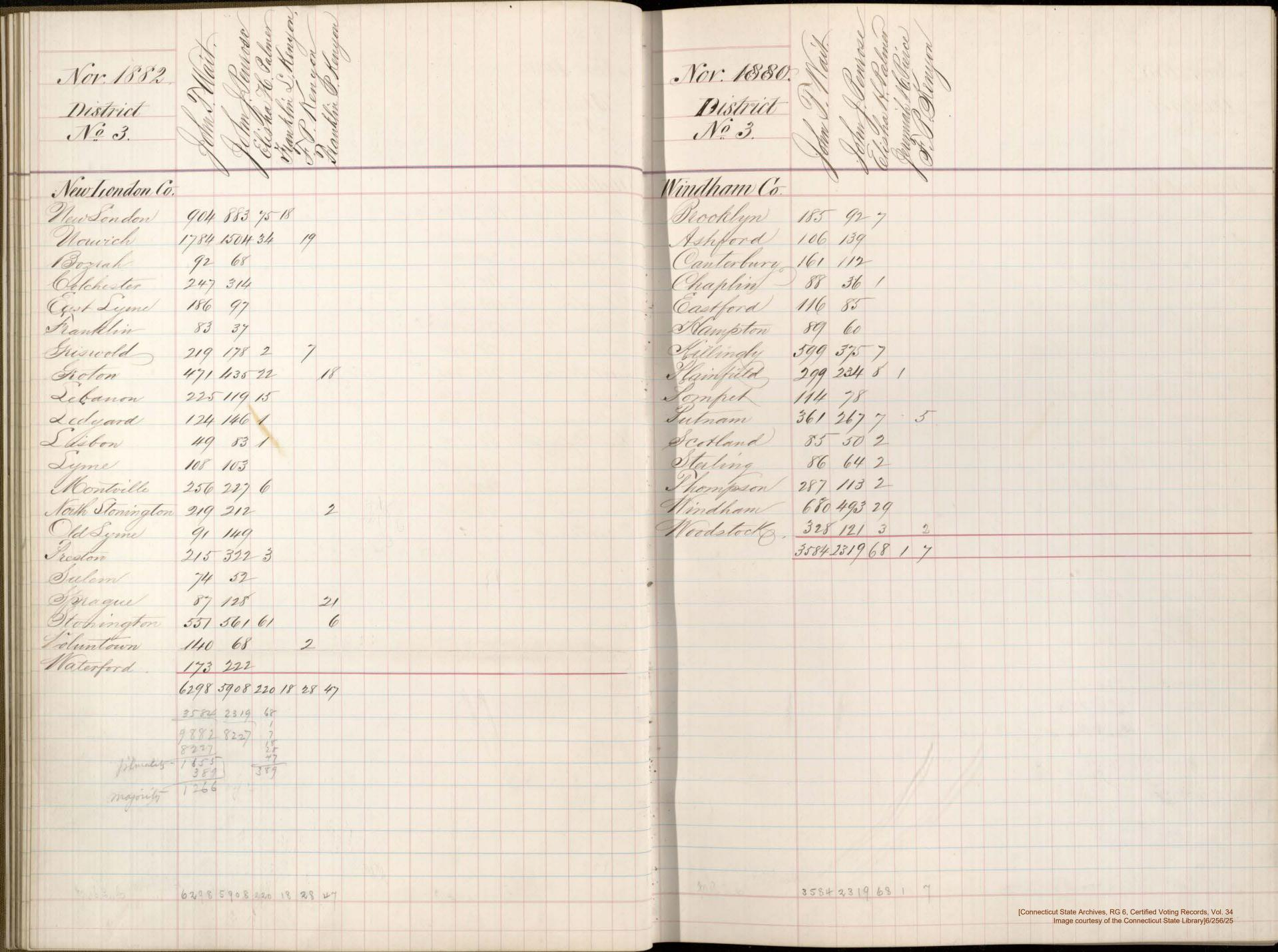
Thate of Connecticus
Office of Secretary of State.

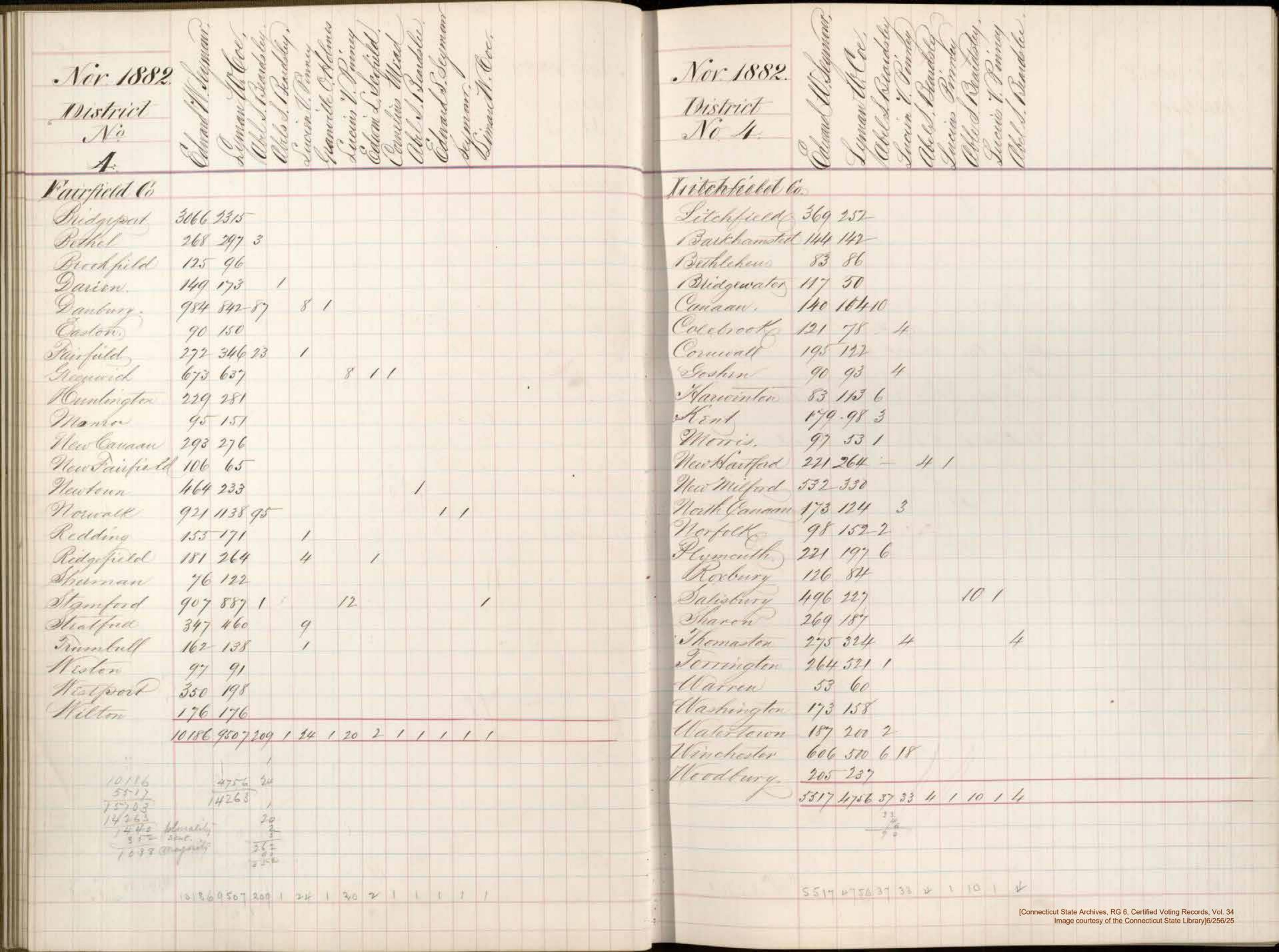
Movember 17th 19 1880. David Tonance Secretary of State. Carmosty Boston Treasurer.

(Aguncy Aorand Comptroller. [Connecticut State Archives, RG 6, Certified Voting Records, Vol. 34 Image courtesy of the Connecticut State Library]



Change of Menon Sales in Sold of Sales in Sales in Sales in Sold of Sales in Sales i	Nov: 1880. District. No. 2. Million Co. 10. 1111 200 Co.
New Haven Co	Middleser C2
New Navn 7213 5331 53 7 4 2 2 2 2 27	Middlelown 1187 896 54 12
Bracon Falls, 21 66	Haddam 281 207
Bethany 99 41 2 1	Chatham 209 191
Branford 351 228 29	Chester 100 183
Cheshie 193 214	Clinton 113 183
Dorby 1087 1254 1 2	Cromwell 158 184 1
Cast Haven 111 97 1	Durham 98 109
Juilford 235 313 61	East Naddam 211 325 2 23
Camden 323 237 1 12	Coses 220 264 2
Madison 114 195 1	Killingworth 107 64 11: All hield 61 109
Meriden 1793 1620 49 11 55 1 1	many and
Middlebury 42 71	Gel Daybrook 109 128 Portland 304 354 3
Milford 415-345 6	Fortland 304 354 3 Saybrook 94 206 2
Plangaturet 397 383 293	Westbrook 57 119
Holh Barre 120 176 313	3309 3522 54 12 18 23 1 1
Crange 300 321	
Oxford 133 102-1	
Frospect 36 63	
Seymour 198 278 7	
Southbury 156 135	
Hallingford 448 346 1	
Materbury 2056 1739 20	
Walcott 53 65	
Modbidge 43 82	
1601614008551271282216227217115611121	
127 127 19325-17530	
12 17530	
27 planetis 1295 442 13 ansi 1353	
5 ang. 1333 16016 14008 55 127 178 2 2 16 2 27 2 17 1 1 56 1 1 1 2 1	3309352254 12 18 23 1 1
442	[Connecticut State Archives, RG 6, Certified Voting Records, Vol. 34 Image courtesy of the Connecticut State Library]6/256/25





Acounter 27 to 182. Ac the undersigned having canvafeed the Returns of the Bresiding Officers of the Electors meetings in lowns compilizing the Several Congressional Districts of this Hete hereby declare the following named persons elected Members of the Mon M. M. Eaton, District Do 2. Hon Charles L. Mitchell District M. 3. Hon John I. Wait . District No. 4. Edward W. Seymour Thulock J. Batcheller Comphoden [Connecticut State Archives, RG 6, Certified Voting Records, Vol. 34 Image courtesy of the Connecticut State Library]6/256/25

De la companya della companya della companya de la companya della	[Connecticut State Archives, RG 6, Certified Voting Records, Vol 34.] Image courtesy of the Connecticut State Library]
Nov 1884 3 6 3 1 3	Nov. 1884 C. J. B. J.
District 3 3 3 3	District 3 3 8 3 5
Mo. 1 & 33 2 2 2 3	No. 1. 3 3 3 3 3 3 3 3 3 3 3 3 3 3 3 3 3 3
1 1 2 2 2 1	My Boy B
Hartford Oo	Folland Co.
Mariford 4571 5304 108 55	Folland 134 122 1 7 1
Avn 123 106 11 1	Andorev 65 38 1
Perlin 249 292 151	Bolton 51 45 3
Sloomfield 146 198 y	Dolumbia 85 96 1
Pristo 651 683 326	Coventry 219 198 416
- Furlington 101 144 1	Ellington 165 147 3
Cantin 307 244 3 2	Stebron 178 99 4
East Granby 81 109	Mansfield 193 168 210
East Hartford 448 439 11	Corners 168 137 4
Cast Winder 300 284 8	Stafford 412424 25
Enfectel 720 503 138	Comion 67 43 3
Farmington 346 324 5	Clemon 749 587 527
Hastonbury 402417 12	Willington 153 54 3
Granby 198 155 3 1	27442211 12104 1
Hartans 105 85 11	27-14/x 2/2-6/2 12 10-7 /
Manchester 680 453 931	
Marlborough 35 40 2	
New Britain 1500 1586 2245	
Mewington 107 81	
Hamille 239 194 8 24	
Josky Holl 110 118 1 3 Simsbary 272 218 3 6	
Southington 630 658 24 8	
South Minder 194213 8	
Suffuer 408333 4	
Methersfield 233 132 12 Methersfield 252 140 14	
Window 314322 313 1	
Minder 317322 213 1 - Minder Locke 160 295 1 2-	
1384514074225303	
16589 1285237 40	

	The state of the s	[Connecticut State Archives, RG 6, Certified Voting Records, Vol 34.] Image courtesy of the Connecticut State Library]
Nov 1884 1 36 6 1 1 1 1	Acres 1884 Dillie	
	District	
Destrict 3 33 33 3	104 05 116 100	
1102 3 3 3 3 3 3 3 3 3 3 3 3 3 3 3 3 3 3 3	1002	
New Hoaven & KRIGH	Middleser 3 88	
Dounty.	County.	
New Hayen 8873 6357149 73 1 2	doiddletown 1246 1089 7274	
Peacon Falls 18 62-30	Haddam 283 251 4 4	
Bethany 108 39 9 1	Phytham 206 190 743	
Quanford 409 333 14 3	Chester 88 198 2 6	
Cheshin 226 214 25	Olinton 144 205 2 4	
Derby 13861480 13 15	Gromerzell 151 213 3	
Lan Haven 115 103 2 1	Dyrham 100 112 2	
Juilford 271 341 133	Shot Haddam/ 249 357 23 74	
	Idsect 241298 10	
Madison 142-225 6	A Cillingworth 108 69	
Moridan 1968 1972-145-50 1	middle feeld 63 115 1 22	
Mondeleburg 41 79 17	Old Saybum 112 105 2	
Moulford 459 380 2-16	Voltand 27537217	
Naugatuck 434367 160 4	Saybrook) 16 229 3 7	
Morth Manford 98 122- 1	West hood 86 124 1 13	
March Haven 131 192 29	34383977118212	
Mange 322 381 6 7		
Gford 124 111 1 Georgeel 44 65 5		
Degander 223360 24		
Southbury 142 160 7		
Malling for 615 449 413		
Matichung 2546 2286 52-16		
Webertt 53 70		
Medberdge 63 115		
19757 16596 600340 1 2-1		
Little 18 0 17 3 7 1 2 17 2		المراقا الأنفاط الماليان المالية

[Connecticut State Archives, RG 6, Certified Voting Records, Vol 34.] Image courtesy of the Connecticut State Library] Nov. 1884 District District Aro. 3 New London Sounty Oventy/ Thew Loondon 949 1101 39 102-1 201 127 1 8 Mouvich 2214 141442 83 112 169 1 4 anterbury 145 132 2 Colchester 311 243 81 40 3 Bast Lyme 185 146 Castford 100 88 8 Franklin 82 54 Nampton 102 62 1 Drisword 278 160 30 5 Killingly 698 383 16 14 Groton Claimfield 427252 553 564 25 48 Solbanon 264 116 1 12 175 76 26 Loedyard 150 116 2 Sylnam 487 296 715 Lisbon Scytland 83 52 4 3 60 78 1 Sterling 100 98 3 8 Lagre 125 104 10 Montville 269 242 8 4 Shompson 343 144 1 14 Windham 788 602 1 34 Woodstock 359 165 15 north Stonington 264 166 6 Ola Lyone 119 146 Preston 281 315 3 4 4131268639143 Salem 66 54 Sprague 135 98 37 Storington 403 680 650 Voluntoun 139 56 17 1 Haterford. 204 286 17 7469 6572216378 11700 9258255521